### 2021 Goal Team Series Wrap-Up Process + Results Recap



# WHAT WE WILL COVER

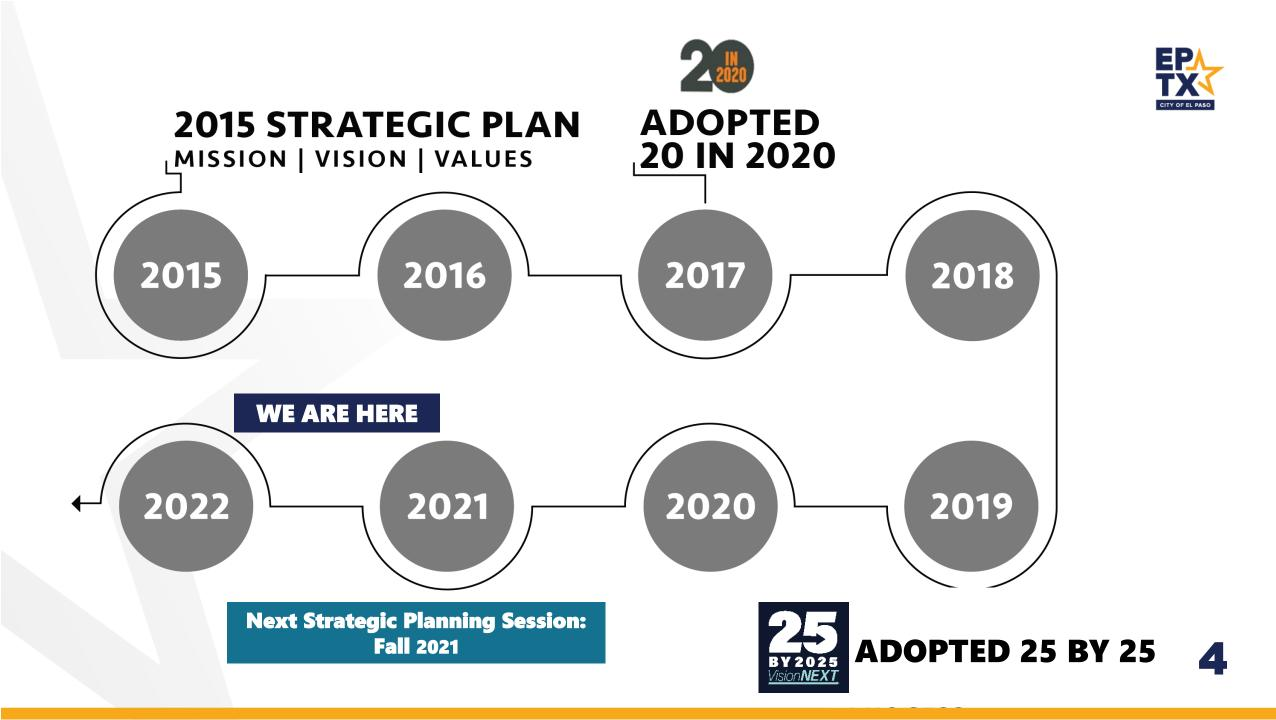
CAMP. PLAN WILL ADDRESS



#### **Process Overview** Results snapshot Communitywide impact • Vision Blocks: Safe and Beautiful Neighborhoods BREAK NUCO **Vibrant Regional Economy Exceptional Recreational, Cultural and Educational Opportunities High Performing Government** FREE FLOWING COMMUNITY

# **EPACE 2021 REPORTING CYCLE RECAP**


Vision Block	Goal Teams	Update	
All	Series Overview + Snapshot	4/12/21	What we covered
Safe & Beautiful Neighborhoods (SBN)	GOAL 2, 7, 8 TEAM REPORTs	4/12/21	<ul> <li>✓ 1. Key Accomplishments</li> <li>✓ 2. Key Performance Indicators</li> </ul>
Vibrant Regional Economy (VRE)	GOAL 1, 3 TEAM REPORTs	4/26/21	<ul> <li>✓ 3. Update on Key Deliverables</li> <li>✓ 4. Key</li> <li>Challenges/Opportunities</li> </ul>
High Performing Government (HPG)	GOAL 5, 6 TEAM REPORTs	5/10/21	
Exceptional Opportunities (ERCEO)	GOAL 4 TEAM REPORT	5/25/21	
All	Series Wrap Up	6/8/21	




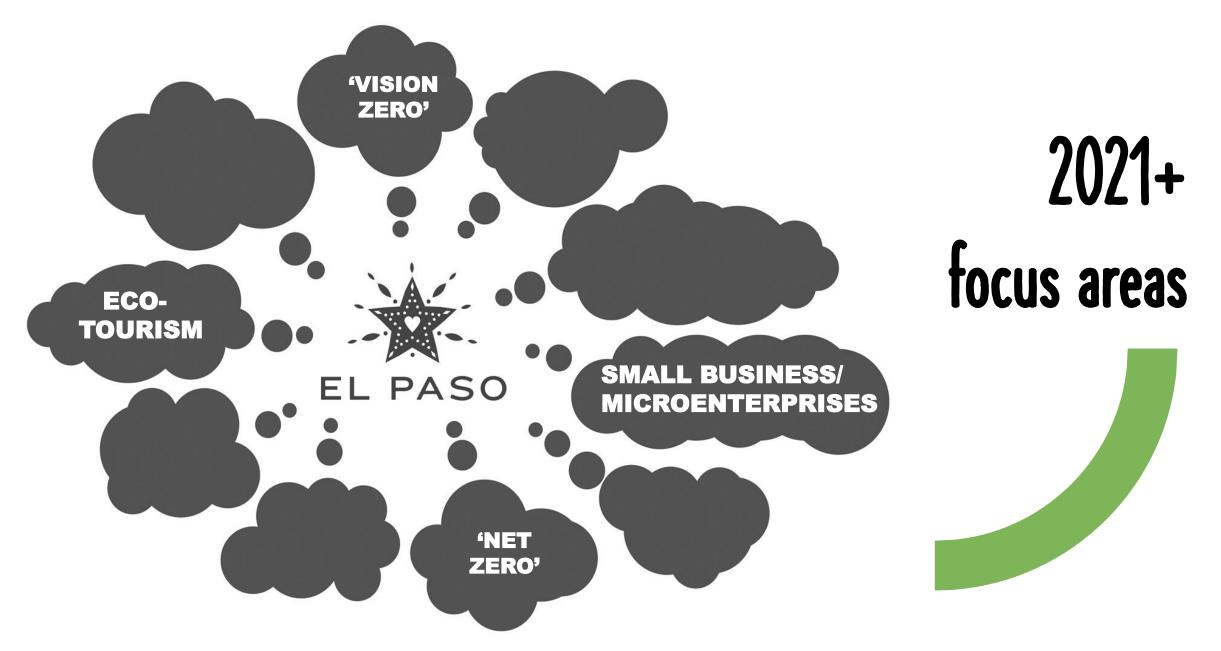
# **ERVICE ON THE HORIZON**

### Strategic Planning Process

- Integrated Budget
  - Budget Updates (every Council agenda)
    FY22 Budget Work Sessions (July 2021)
- Voice of our Residents (August-October 2021)
- Council Strategic Planning Session
- (November 2021)







# seeing community wide impact

# Performance Excellence Framework

- →Focus on Results + Exceptional Service Delivery →Supporting a Community of Excellence



Across Vision Blocks



Response + Recovery
 Public Safety Operations
 Capital Project Productivity
 Street Infrastructure





Safe + Beautiful Neighborhoods



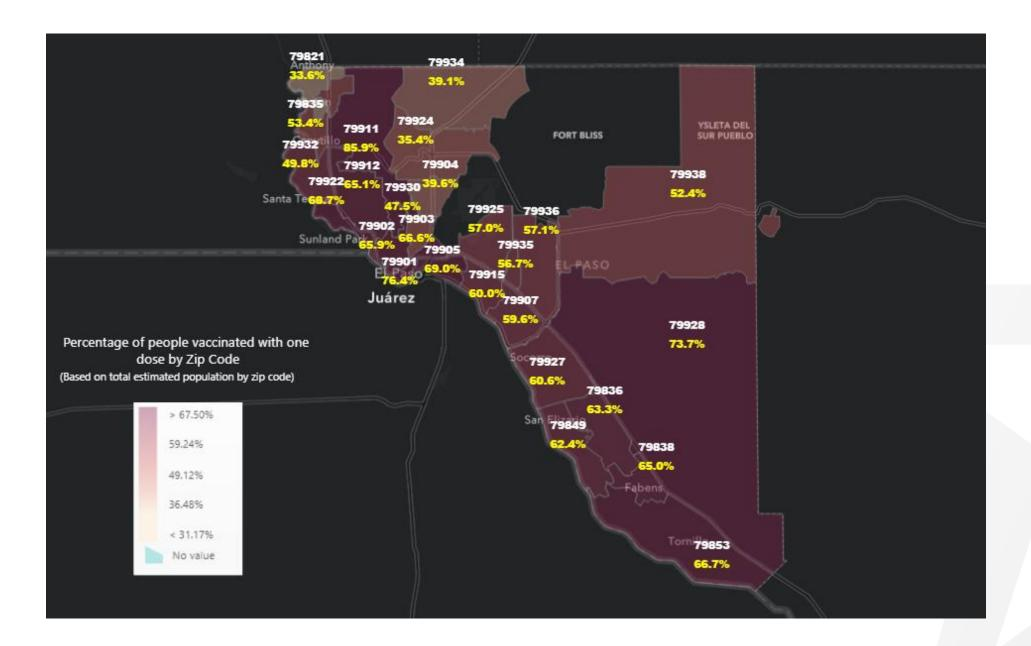




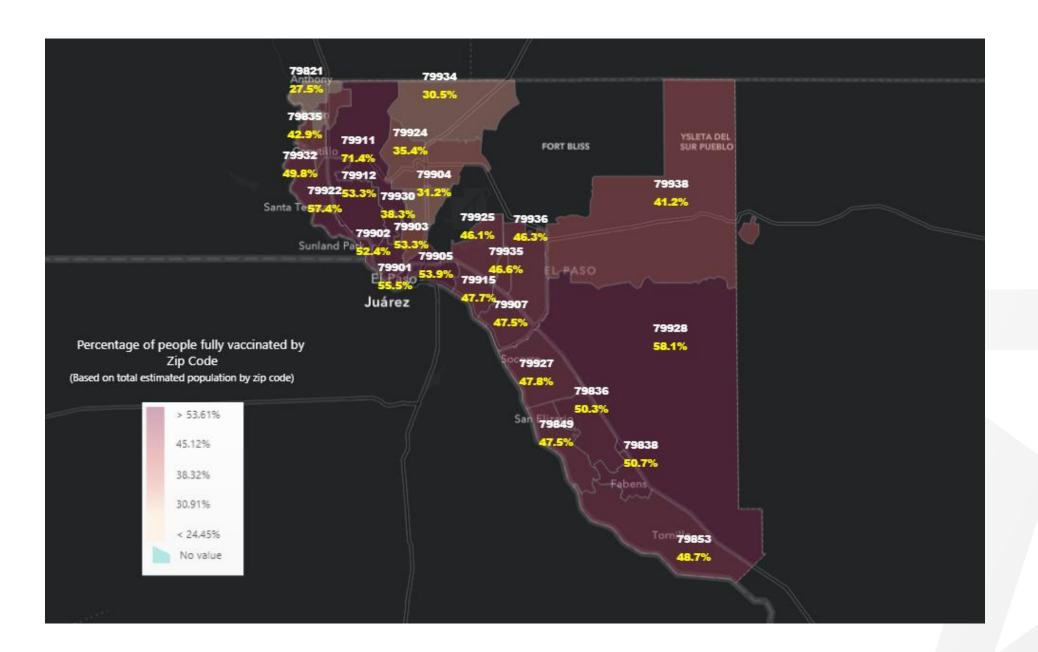


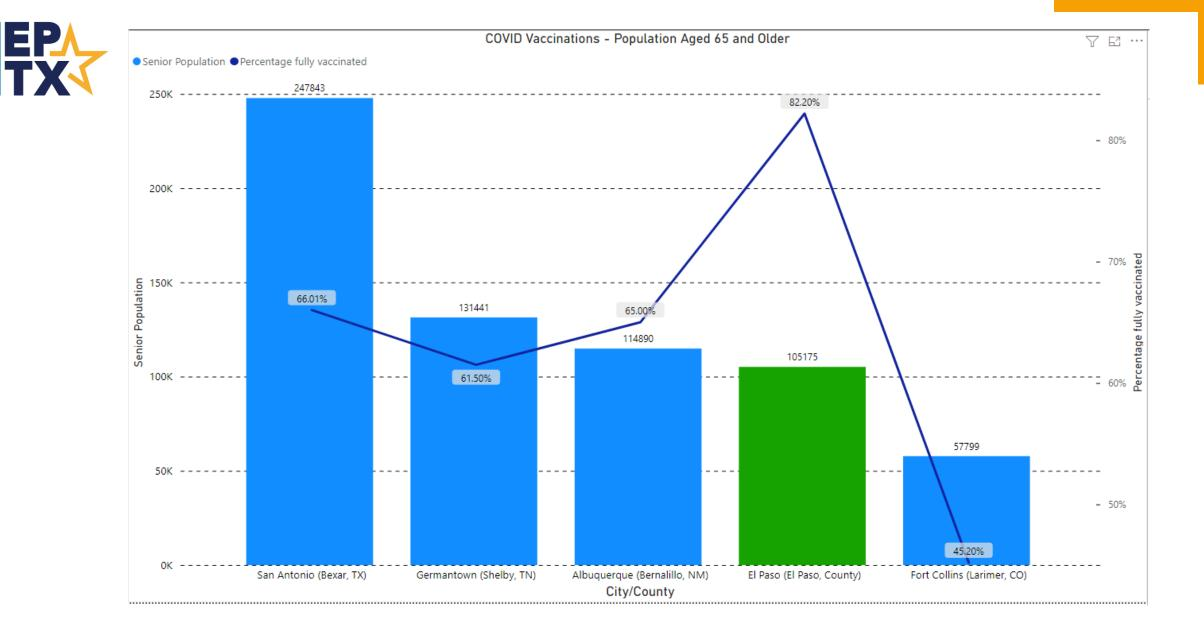
championing community priorities













### Alameda



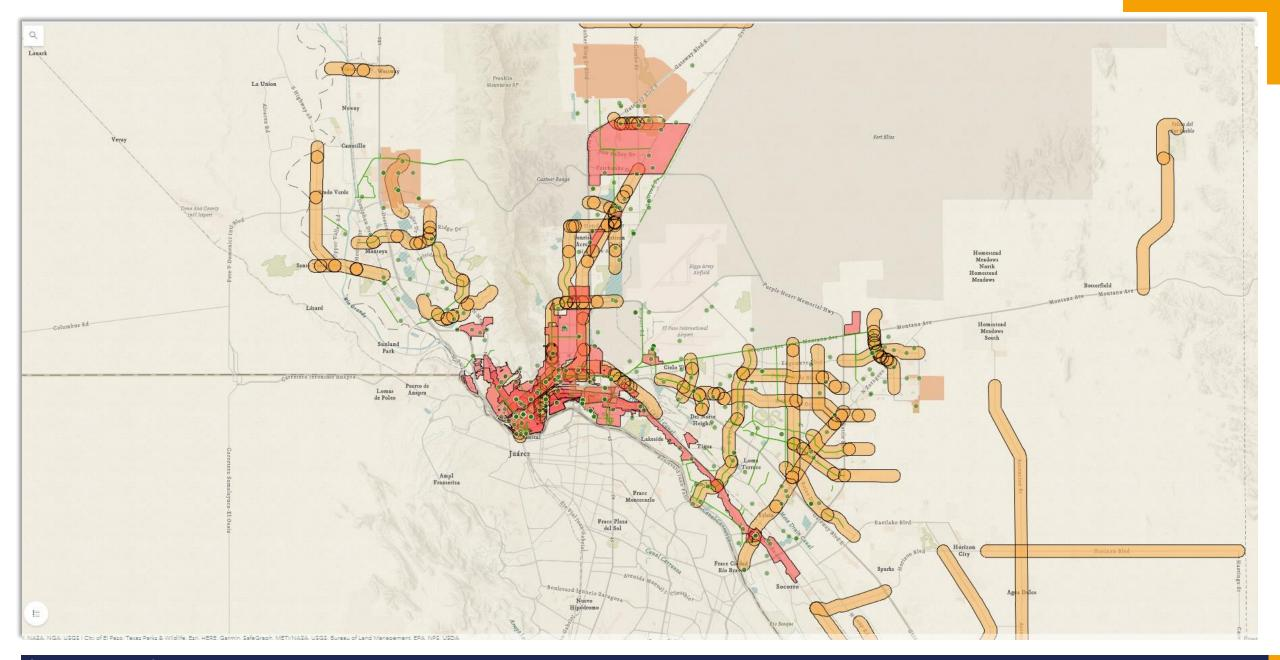












### Citywide Capital Improvements/Investments

### FY 2020 and FY 2021 Results

Month	Requisitions 2018	Encumbrances FY 2019	Encumbrances FY 2020	Encumbrances FY 2021
Sept	\$3,186,617	\$68,064,366	\$20,765,016	\$6,568,941
Oct	\$3,094,991	\$14,458,133	\$3,146,935	\$11,140,217
Nov	\$2,832,933	\$8,262,616	\$11,067,694	\$5,961,716
Dec	\$5,609,964	\$25,683,261	\$12,369,637	\$8,176,083
Jan	\$8,364,980	\$14,735,505	\$4,391,195	\$2,384,497
Feb	\$17,503,364	\$11,386,922	\$4,826,105	\$7,782,248
Mar	\$5,466,882	\$15,115,994	\$21,931,251	\$14,166,842
Apr	\$36,770,541	\$21,053,374	\$3,692,313	\$1,300,338
May	\$13,082,647	\$6,600,05 I	\$23,557,910	\$21,958,373
Jun	\$6,482,320	\$7,270,073	\$6,166,374	
Jul	\$6,969,439	\$32,370,255	\$1,873,951	
Aug	\$1,774,159	\$19,046,767	\$2,085,784	
Total	\$111,138,836	\$244,047,286	\$115,874,163	\$79,139,256

### Providing Direct Results



### FY 2021 Expenditures

Month	Payments FY 18	Payments FY 19	Payments FY 20	Payments FY 2021
Sept	\$976,695	\$1,925,125	\$695,012	\$304,145
Oct	\$5,289,143	\$9,946,391	\$12,182,726	\$7,996,298
Nov	\$6,391,379	\$9,935,002	\$10,784,726	\$11,442,450
Dec	\$5,684,43I	\$7,842,382	\$16,004,098	\$18,074,637
Jan	\$7,161,059	\$8,919,061	\$8,599,746	\$10,471,816
Feb	\$4,474,605	\$11,021,848	\$14,522,941	\$6,084,163
Mar	\$6,488,690	\$12,475,230	\$13,113,492	\$7,688,802
Apr	\$6,863,628	\$13,310,325	\$12,189,450	\$5,203,279
May	\$9,852,617	\$11,773,314	\$13,578,561	\$4,404,525
Jun	\$4,358,656	\$10,834,140	\$10,114,010	
Jul	\$7,708,209	\$17,082,128	\$10,919,647	
Aug	\$15,152,852	\$23,840,764	\$14,663,960	
Total	\$80,401,874	\$138,905,710	\$137,368,370	\$71,670,115

**\$428+ Million** Spent FY 18 – FY 21

### **EPC** Jobs Supported by the CIP

\$ 1 million of construction projects involves roughly \$500,000 in labor costs

> \$500,000 <u>X 71.6</u> \$35,800,000

Impacts for spending \$71.6 M (Sep 2020 – May 2021) Approximately \$35,800,000 spent on labor costs



# **EPC** Jobs Supported Via CIP



- FY 2021 #  $\uparrow$  #  $\uparrow$
- FY 2020 \*\*\*\*\*\*\*\*\*\*\*\*\*\*\*\*\*
- FY 2019 #\*\*\*\*\*\*
- FY 2018  $\dot{f}$
- FY 2017 #\*\*\*\*
- FY 2016 #\*\*\*
- FY 2015 #\*\*\*
- FY 2013 \*\*\*\*

-500

500	1500





Jobs Created

4500

Capital Projects have generated approximately



from September 2011 through February 2021

\* CID construction contracts only

4,026 jobs created from September 2020 to May 2021



# Active Capital Improvements

District	Pre-Design / Design	Bidding	Construction
District I (West)	13	4	11
District 2 (Central)	22	10	18
District 3 (Central)	9	7	9
District 4 (Northeast)	7	5	14
District 5 (East)	8	2	4
District 6 (Mission Valley)	10	6	9
District 7 (East, Mission Valley)	9	5	
District 8 (West)	21	12	15
Total	99	17	91

**\*\***Totals include multiple-district projects

District 2 includes Airport Projects; District 8 includes Downtown and Zoo

### EPACIP Deliverables Update



#### **District 1**

**Canterbury Trail Project – Bidding Phase** Anticipated to begin construction Fall 2021



**Dorris Van Doren Library Improvements - Construction** Estimated completion Summer 2021








#### **District 2**

**Trowbridge Drive Improvements** – Design Phase Anticipated to begin procurement phase Fall 2021.



**Nolan Richardson Recreation Center – Bidding Phase** Anticipated to begin construction Fall 2021.



### EPACIP Deliverables Update



#### **District 3**

Sunglow Way / Lockheed Dr Landscaping – Bidding Phase Anticipated to begin construction Fall 2021



#### Hawkins Reconstruction – Construction Phase Estimated completion Summer 2021



**District 4** Veterans Recreation Center – Bidding Phase Anticipated to begin construction Fall 2021.



**North Skies Park Improvements – Construction Phase** Estimated completion Summer 2021





#### **District 5**

- **Police Department Eastside Regional Command Center** Design Phase
- Anticipated to begin construction Fall 2021



#### **Far East Transfer Center – Construction Phase Estimated completion Winter 2021**





#### **District 6**

**Rojas Widening – Design Phase** Anticipated to begin construction Spring 2022



#### **Davis Reconstruction – Construction Phase** Estimated completion early Summer 2021







#### **District 7**

#### Paddlefoot and Lomaland Reconstruction – Construction Phase

#### **Estimated completion late Spring 2021**





#### Yarbrough South Lighting and Median Landscape – Construction Phase Estimated completion Winter 2021

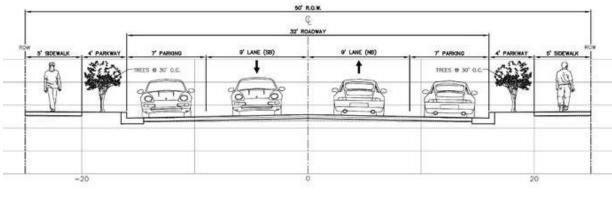




#### **District 8**

#### South Central Phase V – Bidding Phase

#### **Anticipated to begin construction Winter 2021**



#### **River Bend Phase III – Construction Phase** Estimated completion early Summer 2021







# 49 + 2 NTMP Completed Reconstruction Projects 28

cia Drive Reconstruction John Hayes Arterial Lighting		RC Poe and Edgemere Roundabout
Annie Reconstruction	Kernel Reconstruction	Redd Road Median Landscape and Lighting
Barker Reconstruction	Little Flower Reconstruction	Rich Beem Street Lighting
Central at Paisano	Love Rd Property Acquisition	Rim at Hague Intersection Improvements
Cielo Vista Sidewalk Repair	Manor Reconstruction	Robinson Reconstruction Phase I
Deer Ave NTMP	Mauer Road NTMP	Robinson Reconstruction Phase II
Edgemere Parkway	Mesquite Hills Street Lighting	Snelson Reconstruction
Edgemere Trail Widening, Lighting and Landscape Improvements	Mimosa Reconstruction	South Central Phase 2 - Encino(North of Delta), DeVargas, Cortez(North of Delta) Reconstruction (3)
Ethel Reconstruction	Monroe 2-way conversion	South Central Phase 3 - Encino (South of Delta), Elena, Feliz Reconstruction (2)
Flower Reconstruction	Montoya Heights Sidewalk	Springwood Traffic Calming
Geiger, Cardis, Malaga Reconstruction	New Haven Reconstruction	Teramar Reconstruction
Glenwood Reconstruction	Pebble Hills Extension	Toni, Mary Jeanne, Yvonne Reconstruction
Holly Reconstruction	Pendale Reconstruction	University Pedestrian Improvements
Independence Trail and Amenities (2)	Princeton, Tullane, Valleyview Reconstruction (3)	Van Buren 2-way conversion
James Reconstruction	Ramos Reconstruction	Yarbrough North Roadway Lighting and Median Landscape

### EPA Citywide Reconstruction Projects













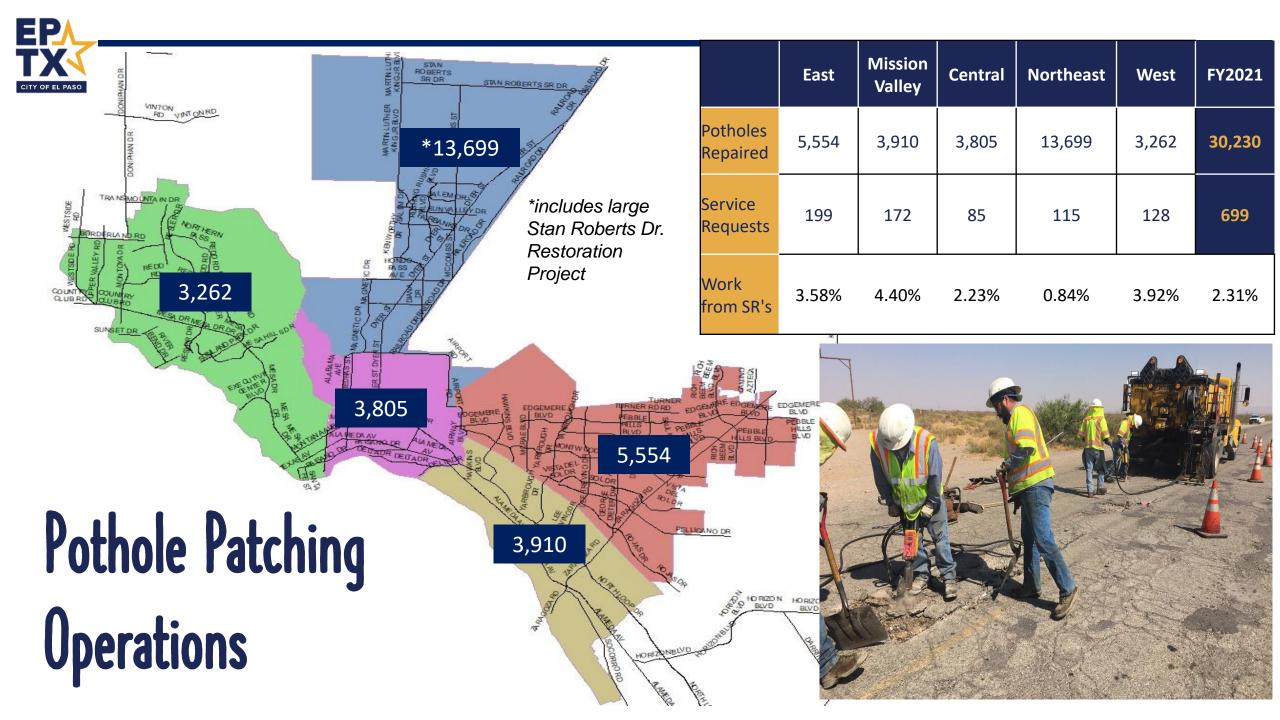














#### Vibrant Regional Economy







### $\rightarrow$ Airport Development

- $\rightarrow$ International Bridges Capital Plan
- $\rightarrow$  Focus on Small Businesses
- $\rightarrow$  EP as a Destination

championing community priorities



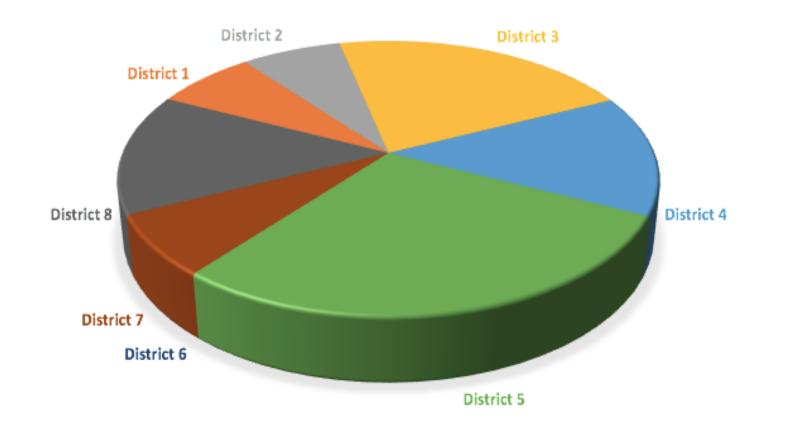


Exceptional Recreational, Cultural, Educational Opportunities





### 13 New Public Art Projects between FY20 and February 28, 2021







*VOIDS* - ARTIST: OSMAN AKAN VALLE BAJO COMMUNITY CENTER - DISTRICT 3



LIVING DESERT (DETAIL)- ARTIST: TERRY WRIGHT & KATHRYN GELINAS POLLY HARRIS SENIOR CENTER - DISTRICT 8



DESERT BLOSSOM - ARTIST: MAY & WATKINS DESIGN CHUCK HEINRICH MEMORIAL PARK - DISTRICT 4

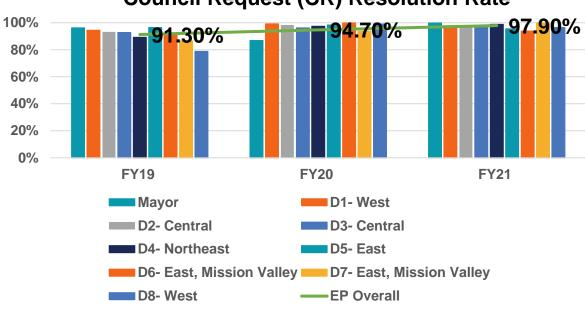
# Key Focus Areas

### $\rightarrow$ Sound Fiscal Management

- $\rightarrow$ Long-term Financial Sustainability Strategy
- $\rightarrow$ Workforce Resources
  - Listening & Delivering



High Performing Government



Council Request (CR) Resolution Rate




# **EPCAL ON THE HORIZON**

### Strategic Planning Process

- Integrated Budget
  - Budget Updates (every Council agenda)
    FY22 Budget Work Sessions (July 2021)
- Voice of our Residents (August-October 2021)
- Council Strategic Planning Session
   (November 2021)

(November 2021)



### 2021 Goal Team Series Wrap-Up Process + Results Recap

