

Survey Results

May 2021





Integrated Budget Process





Examples include:

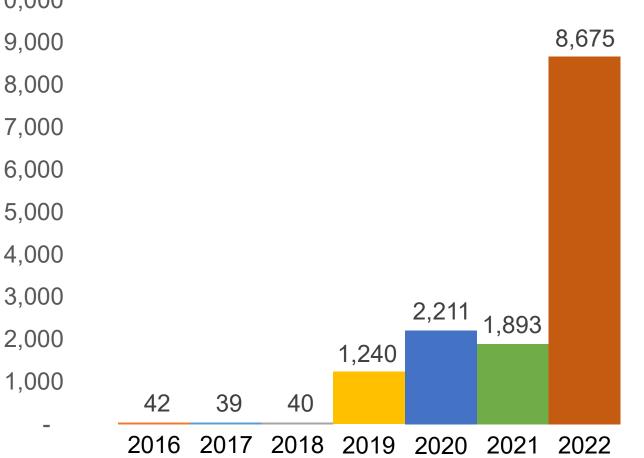
- •Chime In!
- Council Budget Requests
- Strategic Budget Advisory

Participant Comparison

- 8,600+ COMMUNITY 10,000 responses 9,000
- Despite 100% online survey, participation was the highest to date

=P

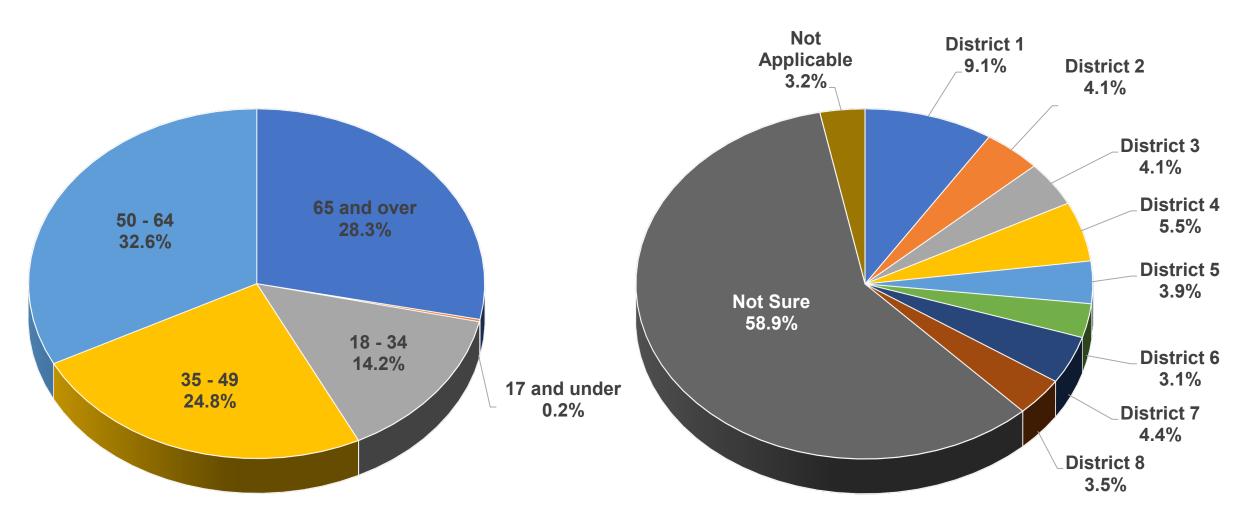
Media, social media, 311
 App, Digital Signage, QR
 Code



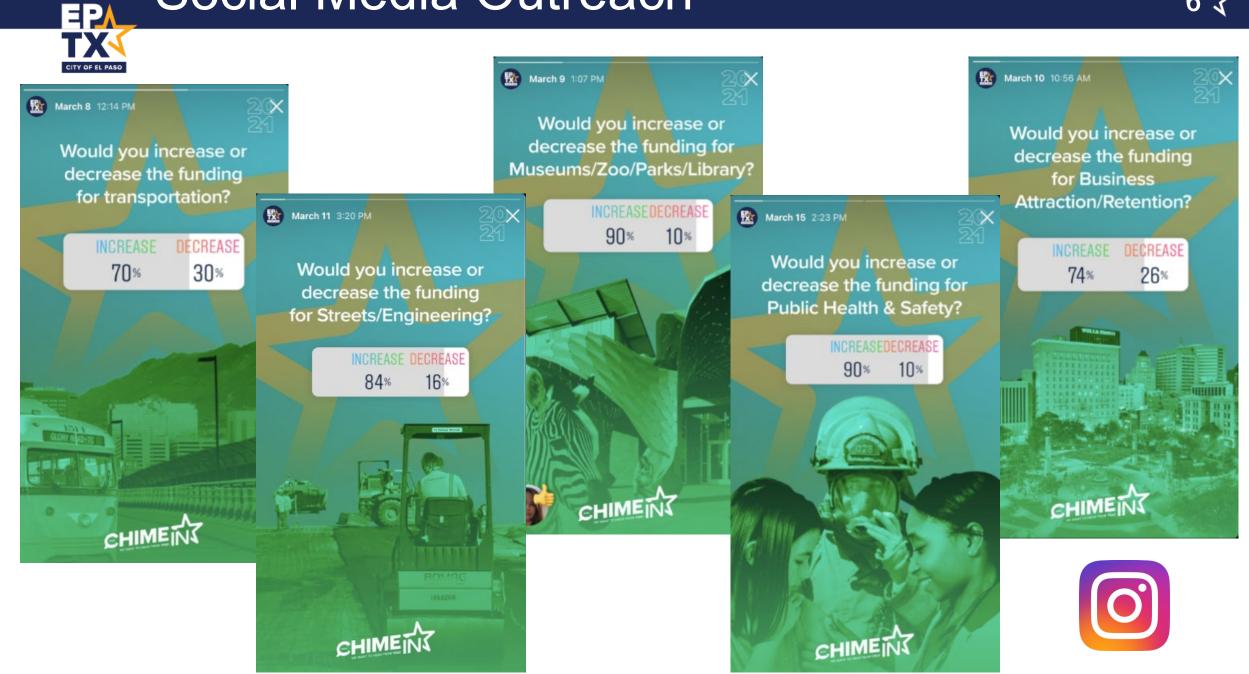


Age Group

District



Social Media Outreach



Social Media Outreach

CITY OF EL PASO

Post Details

City of El Paso, Texas - Municipal Government March 15 · 🚱

We want to hear from YOU! The City of El Paso is challenging residents and businesses to Chime In on budget priorities for Fiscal Year 2022 by completing the survey. The 2022 survey responses will help the City prioritize future funding for deferred services and programs.

The survey is available in both English and Spanish and is available on the homepage of the City's website at elpasotexas.gov. The deadline to participate in the survey is April 26, 2021. #IAmElPaso #ChimeIn



Get More Likes, Comments and Shares When you boost this post, you'll show it to more people. 3,927 43 Boost Post

Engagements

People Reached



rformand	ce for Your Post		
27 People			
	ents & Shares 🕧		
	6 On Post	0 On Shares	
	1 On Post	0 On Shares	
	1 On Post	0 On Shares	

39

35 Post Clicks			
2 Photo Views	16 Link Clicks 🕖	17 Other Clicks 🕧	
NEGATIVE FEEDBA	ск		
O Hide Post	0 Hide		
O Desert an Court	0.11-134	Dama	

Get More Likes, Comments and Shares When you boost this post, you'll show it to more people.

65

Engagements

4,090

People Reached



Soverni

aso is o

rities for sponse

es and Spanis sotexa

Amel

nent	4,090 People Rea
hallenging resident Fiscal Year 2022 b	ZO Likes Comment
will help the City programs. and is available on	13 Likes
.gov. The deadline t aso #ChimeIn	to 6 Comments
ΔR	7 Shares
JU!	39 Post Clicks
	6 Photo Views
	NEGATIVE FEEDBACK
	2 Hide Post
	O Report as Spam

CHIMEIN

Boost Post

Performance for Your Post

Shares (i)

Clicks 👔



6 On Shares

0 On Shares

18

O Hide All Posts

0 Unlike Page

Other Clicks



City of El Paso @ElPasoTXGov

We want to hear from YOU! The City of El Paso is challenging residents and businesses to Chime In on budget priorities for Fiscal Year 2022.

The survey is available in both English and Spanish and is available on the homepage of the City's website at http://elpasotexas.gov . pic.twitter.com/EuxDgRiPOB

Impressions times people saw this Tweet on Twitter

4,542

Total engagements times people interacted with this Tweet 60

ROM YOU!

City of El Paso @ElPasoTXGov

We want to hear from YOU! The City of El Paso is challenging residents and businesses to Chime In on budget priorities for Fiscal Year 2022.

The survey is available in both English and Spanish and is available on the homepage of the City's website at http://elpasotexas.gov . pic.twitter.com/hgeQAMFusR

Impressions times people saw this Tweet on Twitter 5.032

Total engagements times people interacted with this Tweet

86



- Streets repair, lighting, maintenance, traffic mitigation
- Parks more dog parks, maintenance, more water parks
- Public safety 911 services, more Police, proper equipment
- Public health mental health programs, outreach and education, COVID pandemic, recycling program
- Economic Development small business assistance and development
- Quality of Life open libraries, cultural entertainment
- Focus on basics less services and lower property taxes

EPA Survey Quotes	9 😽	
<i>"I have the highest respect for the police department and fire department. I believe that in most cases when they respond to any call for services in</i>	<i>"Local community engagement. How to get more participation from residents in improving the neighborhood. Cleanups, volunteering, beautification, neighbor helping neighbor."</i>	
<i>most cases they don't get the respect they deserve."</i>	<i>"Making the city more pedestrian friendly, better transit."</i>	
<i>"Mental health services for the poor and mentally ill for severe depression and covid isolation"</i>	<i>"We need more police presence and ticketing in School Zones."</i>	
<i>"Senior lifestyle environmental impacts included in city planning."</i>	"Not all our EP students have access to computers. Maybe additional funding for available services at libraries, should be	
<i>"Funding for police dept (dont cut it!), adding street lights to specific areas of town, maintaining parks, discuss the increasing homeless population."</i>	considered." "Improving recycling collection and	
	quality of life projects."	

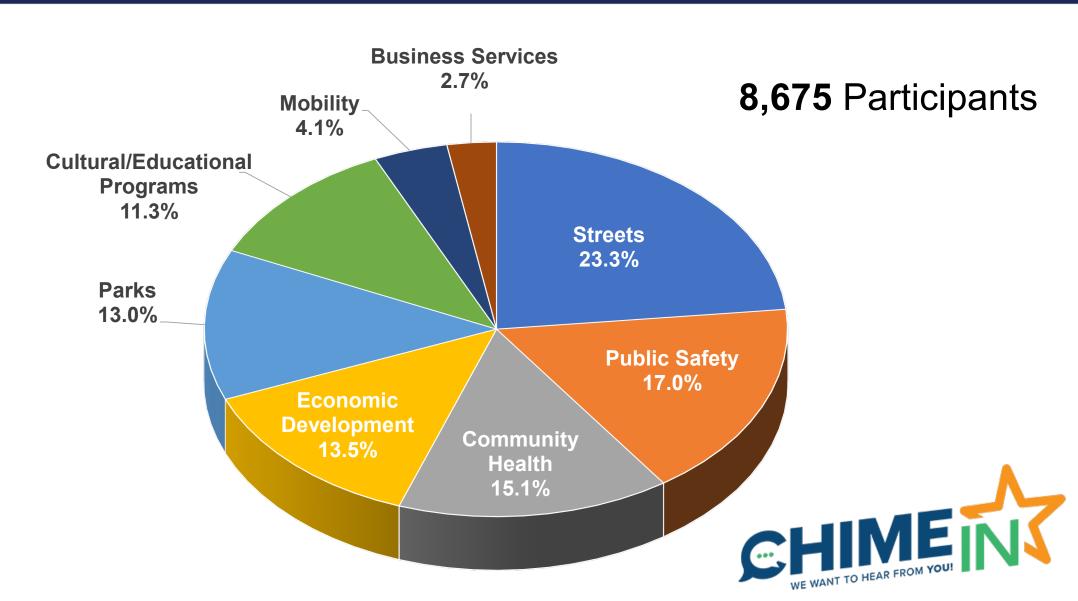


Top 3 priorities identified were:

Streets
 Public Safety
 Community Health

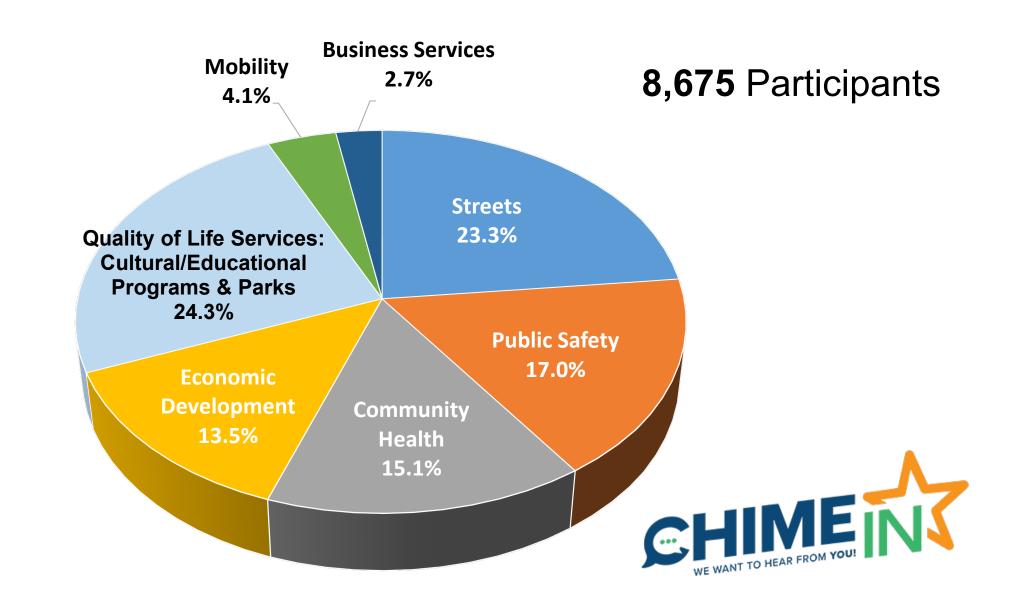


FY 2022 Top Priorities



FY 2022 Top Priorities

CITY OF EL PASC

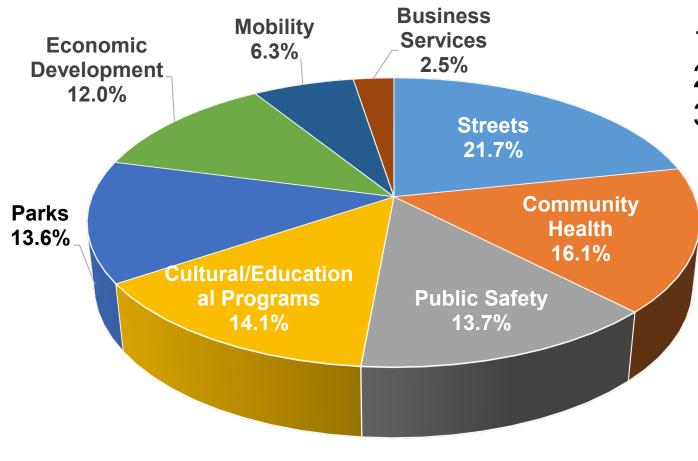


EPA FY 2022 Top Priorities (Central)

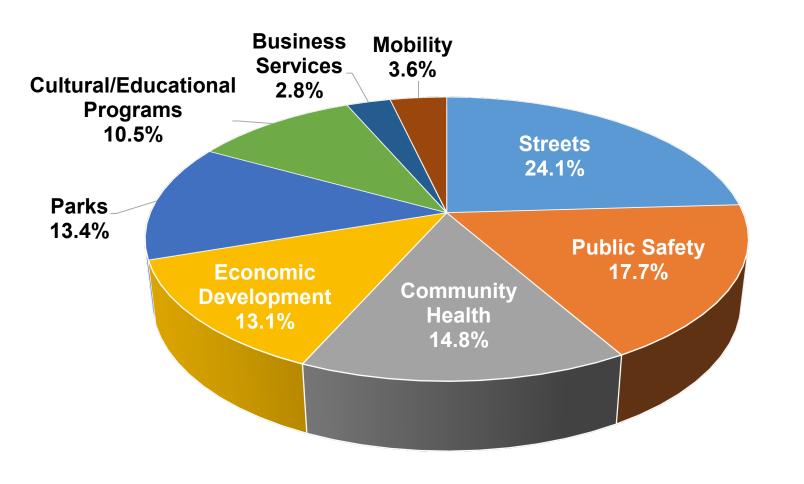
1,097 Participants

- 1. Streets
- 2. Community Health
- 3. Cultural/Educational Programs





EPA FY 2022 Top Priorities (East)



3,357 Participants

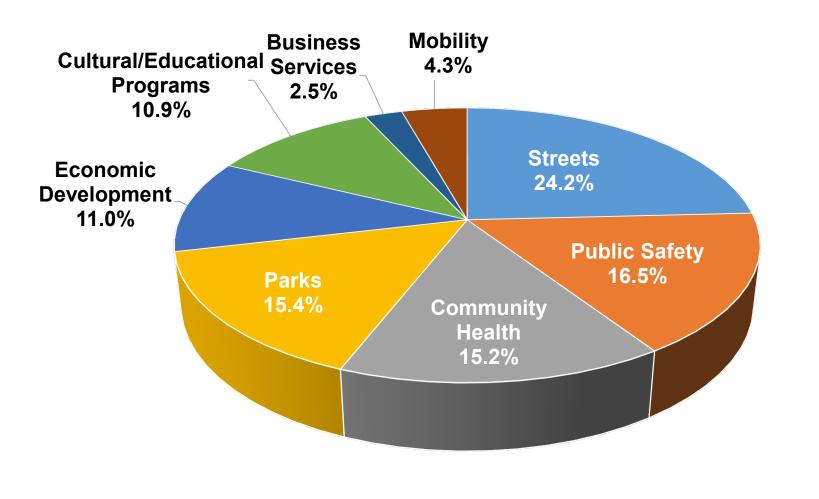
- 1. Streets
- 2. Public Safety
- 3. Community Health



FY 2022 Top Priorities (Mission Valley)



153

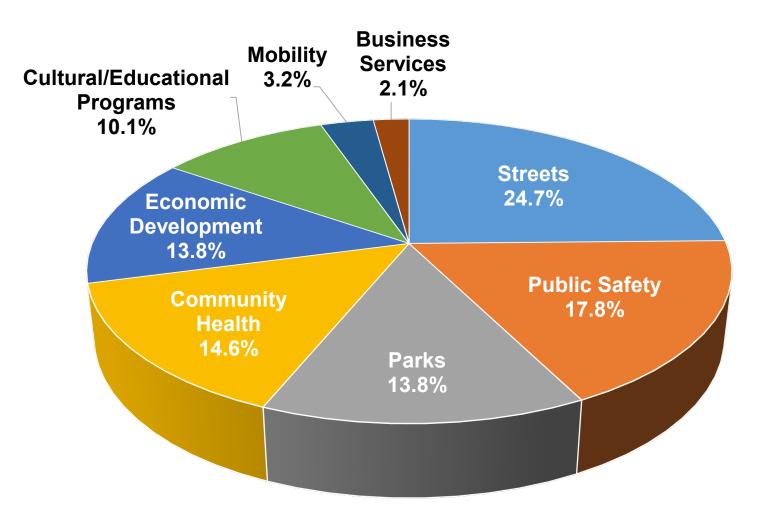


529 Participants

- 1. Streets
- 2. Public Safety
- 3. Parks



EPA FY 2022 Top Priorities (Northeast)



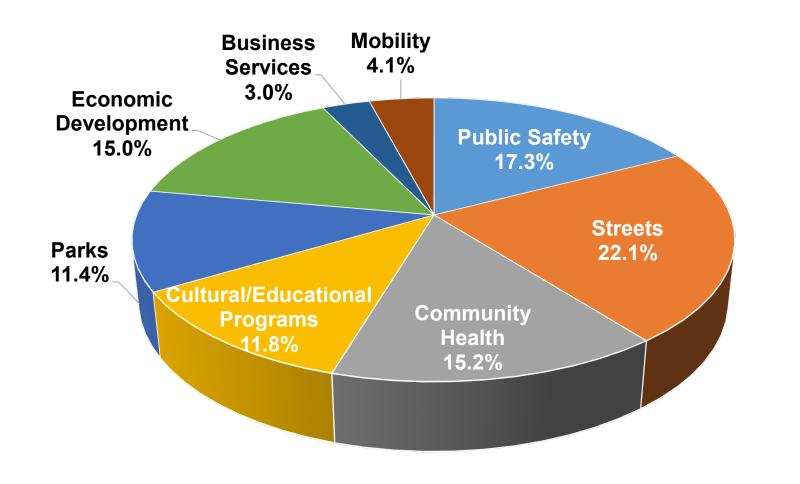
1,174 Participants

163

- 1. Streets
- 2. Public Safety
- 3. Community Health



EPA FY 2022 Top Priorities (West)



2,518 Participants

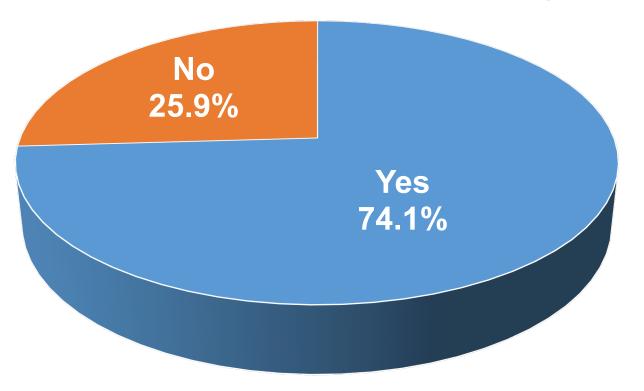
1. Streets

- 2. Public Safety
- 3. Community Health



FY 2022 Additional Funding

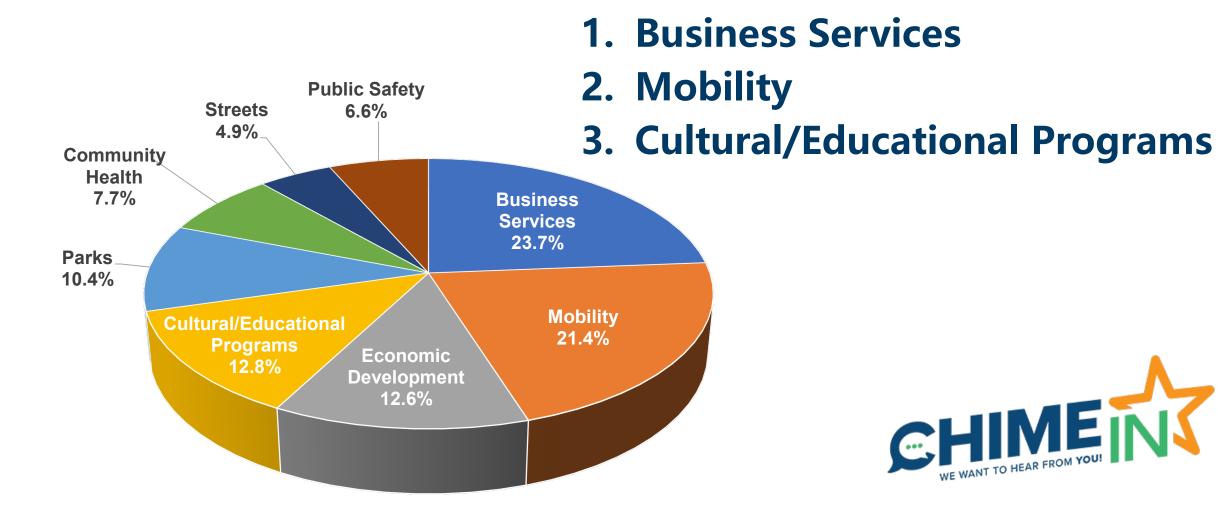
For the top three priorities you've selected, would you support additional funding for these priorities over the next year?





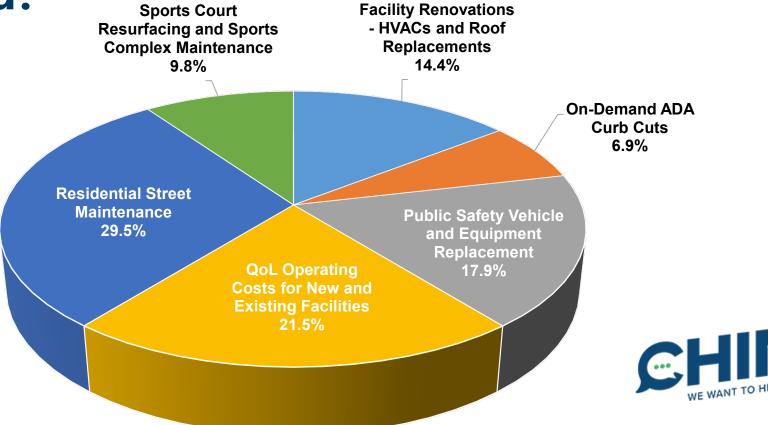
EPA FY 2022 Lowest Priorities

Lowest 3 priorities identified were:



FY 2022 COVID-19 Impact

As part of the COVID-19 impact, services had to be deferred, which would you want to see funded?





20 by 20



32

CITY OF EL PASO

Complete renovation of Camino Real Hotel; Multipurpose Cultural and Performing ArtsCenter construction underway with parking solutions identified



- Activate targeted development/redevelopment: • Rapid Transit System Corridors
- Medical Center of the Americas



- Attract two retail destination anchors
- I-10&Zaragoza Entertainment Zone
- Indoor water resort attraction/interactive entertainment zone



Create comprehensive International Bridges Capital Improvement Program







Develop eco-tourism and heritage tourismstrategy



Implement trailhead plan



Grow signature holiday attraction(s)



Investment in Downtown historic structures

Expand investment in public safety operations

- Add 300 new Police Officers; net 120(2017-2020)
- Program annual Police and Fire vehicle replacement
- Development and completion of new public safety facilities

20 by 20



CITY OF EL PASO

Construct Sun City Lights entrywaysat: • El Paso Street

- Cincinnati Street/Baltimore/Glory Road
- Eastside Regional Park



Realize Aquatics Plan

- Complete 8 spray parks
- Complete 3 regional family aquatic centers
- Complete 2- 50 meter indoor competition pools

Deliver programmed Quality of Life Bond projects:

- B
- Mexican-American Cultural Center
- Children's Museum
- East Regional Park, Phase I
- Eastside Sports Complex



Expand free Wi-Fiservice at 27 Quality of Life facilities by 2020



Implement Cybersecurity Plan • Penetration testing for IT Cybersecurity needs 2017



Complete comprehensive livable wages review



Complete 2 Brio routes and streetcar system by 2018, and fourth Brio route operational by 2020 • Develop plan for next phase(s) of trolley system



Deliver programmed Street Infrastructure projects, including:

- Implementation of Bike Plan
- Street Reconstruction projects



Program facility rehabilitation and equipment replacement plan



Continue no-kill shelter effort leading to 90% live release rate by 2020

25 by 25

Activate targeted (re)development (2.0):

Medical Center of the Americas/Alameda
Reimagine Cohen/Angora Loop/Northeast Parkway
Five Points
Airport Development
High priority corridor development plans
Infill growth strategies
Parking strategies
Disposition of City-owned properties



Expand Downtown revitalization/ redevelopment to include:

Streetcar corridor vibrancy (2.0)
 Convention center renovation
 Parking management plans
 Uptown

(3)-	
\smile	

Enhance cross-border mobility experience for bridge users (2.0) • Capital Improvement implementation • Revamp toll operation schedules and lane management



9

10

 (Π)

Establish a brand that celebrates and promotes El Paso's unique identity and offerings

Complete Quality of Life Bond Projects and develop signature programming (2.0): • Mexican American Cultural Center • Children's Museum • Multi-purpose Center

best practices

Align and implement key investment strategies (linked to 6.6) sustaining and enhancing park system operations and outdoor offerings

Expand workforce development and

improvement through targeted training, activating partnerships and growing

Become a model for activating interagency

organizational focus on continous

and multisector partnerships and demonstrate results and under the *Communities of Excellence* framework

4

Launch new business friendly practices and services improving speed to market and supporting entrepreneurship/microenterprises



Identify and develop plans for areas of reinvestment and local partnership



Expand investment in public safety operations (2.0) • Staffing needs

Program annual Police and Fire vehicle replacement
 Parking management plans
 Uptown



Optimize resources by evaluating and aligning service delivery mechanisms - Shared Services

Community Preparedness/Continuity of Operations
 Establish a citizen-led bond election



Create and imp long-term liabil

Create and implement a plan to address long-term liabilities and sustain the City's bond rating



Create and implement a comprehensive facility and fleet investment plan (2.0)

25 by 25



Identify potential new revenue streams



(22

(23

(24)

(25)

Establish Eastside and Mission Valley Growth Plan and begin implementation and complete Comprehensive Master Plan update



Establish a citizen-led bond election

Evaluate and integrate key policies, practices and space planning improving community health outcomes and risk reduction



Define and begin implementation of a Smart Community Roadmap through the strategic integration of technology and data-driven action into city operations

- Document, publicize and maximize existing smart technology deployed
- Implement an open data initiative
- Expand Digital Inclusion efforts (linked with 4.2)
- Create a real-world laboratory environment to explore scalable
- smart technology pilot applications • Establish partnerships to facilitate smart neighborhood
- development and deployment

Support affordable, high quality housing options especially for vulnerable populations (2.0)

Sustain the Live Release Rate (2.0)

Expand the investment and beautification of street infrastructure (2.0)

- Streets resurfacing
 Streets reconstruction plan
- Most traveled streets program
- Citywide aesthetics program (trees, medians, etc.)
- Comprehensive Green Infrastructure Plan
- Entryway and wayfinding



Implement improvements and active programming that support and promote multimodal transportation (2.0) Create and implement the Urban Energy Plan and identify state and federal legislative and funding opportunities





Top 4 priorities identified were:

- Quality of Life Services: Cultural/Educational Programming and Parks
- Streets
- Public Safety
- Community Health



Preliminary General Fund Expenses

Strategic Goal	FY 2020 BUDGET	FY 2021 BUDGET	FY 2022 PRELIMINARY	FY 2021 / FY 2022 \$ Variance	FY 2021 / FY 2022 % Variance
Economic Development	1,914,207	1,826,045	1,961,689	135,644	7.4%
Public Safety	269,925,210	277,071,145	290,553,847	13,482,702	4.9%
Visual Image	7,725,084	7,343,043	6,950,879	(392,163)	-5.3%
Quality of Life	55,442,603	42,734,506	53,171,357	10,436,851	24.4%
I.T. /Comm	19,858,231	18,953,219	21,442,986	2,489,767	13.1%
Sound Governance	44,213,129	44,768,429	41,827,543	(2,940,886)	-6.6%
Infrastructure	50,794,322	41,792,085	49,555,175	7,763,090	18.6%
Community Health	8,072,146	7,496,849	7,754,668	257,820	3.4%
Total Expenditures	\$457,944,931	\$441,985,321	\$473,218,145	\$31,232,825	7.1%



Planning Area	Meeting Date	Time
Central	Tuesday, May 25, 2021	05:30PM - 06:30PM
Central	Wednesday, May 26, 2021	12:00PM - 01:00PM
East	Tuesday, June 1, 2021	05:30PM - 06:30PM
East	Wednesday, June 2, 2021	12:00PM - 01:00PM
Mission Valley	Thursday, June 3, 2021	05:30PM - 06:30PM
Mission Valley	Tuesday, June 8, 2021	12:00PM - 01:00PM
Northeast	Wednesday, June 9, 2021	05:30PM - 06:30PM
Northeast	Thursday, June 10, 2021	12:00PM - 01:00PM
West	Monday, June 14, 2021	05:30PM - 06:30PM
West	Tuesday, June 15, 2021	12:00PM - 01:00PM
All Areas (Makeup)	Wednesday, June 16, 2021	05:30PM - 06:30PM





Mission

Deliver exceptional services to support a high quality of life and place for our community

Vision

Develop a vibrant regional economy, safe and beautiful neighborhoods and exceptional recreational, cultural and educational opportunities powered by a high performing government

☆ Values

Integrity, Respect, Excellence, Accountability, People