
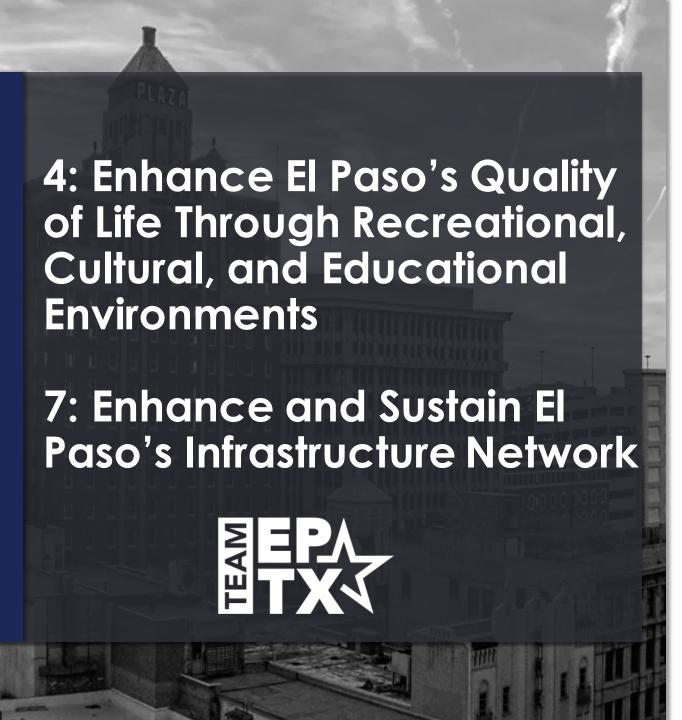


- FY 2024
 - 2nd Quarter Results
 - Accomplishment Highlights
- Quality of Life Bond
- 2019 Public Safety Bond
- Community Progress Bond
- 2012 Street CIP
- Capital Plans
 - 2017 Capital Plan
 - 2018 Capital Plan
 - 2019 Capital Plan
 - 2020 Capital Plan
 - Eastside Sports Complex Phase II









Strategic Plan Alignment



25 BY 2025

30 BY 2030





FY 2024 Results

Month	Encumbrances FY 2020	Encumbrances FY 2021	Encumbrances FY 2022	Encumbrances FY 2023	Encumbrances FY 2024
Sept	\$20,765,016	\$6,568,941	\$26,785,764	\$24,545,419	\$4,352,607
Oct	\$3,146,935	\$11,140,217	\$30,447,265	\$3,048,637	\$34,791,523
Nov	\$11,067,694	\$5,961,716	\$1,669,720	\$9,188,824	\$11,298,360
Dec	\$12,369,637	\$8,176,083	\$19,101,672	\$3,187,089	\$2,954,241
Jan	\$4,391,195	\$2,384,497	\$45,737,470	\$19,951,803	\$3,353,293
Feb	\$4,826,105	\$7,482,248	\$11,076,935	\$8,761,525	\$6,559,581
Mar	\$21,931,251	\$14,166,842	\$8,624,868	\$8,432,271	\$11,189,385
Apr	\$3,692,313	\$1,300,338	\$15,338,661	\$5,342,025	
May	\$23,557,910	\$22,153,195	\$808,500	\$3,049,342	
Jun	\$6,166,374	\$5,086,123	\$4,361,212	\$4,037,660	
Jul	\$1,873,951	\$3,338,201	\$7,009,391	-\$6,274,069	
Aug	\$2,085,784	\$2,776,014	\$768,751	\$3,066,037	
Total	\$115,874,163	\$90,534,416	\$171,730,209	\$86,336,564	\$74,498,990





AMOUNT CONTRACTED
\$171.1M







FY 2024 Expenditures

Month	Payments FY 18	Payments FY 19	Payments FY 20	Payments FY 21	Payments FY 22	Payments FY 23	Payments FY 24
Sept	\$976,695	\$1,925,125	\$695,012	\$304,145	\$560,937	\$1,387,128	\$1,375,241
Oct	\$5,289,143	\$9,946,391	\$12,182,726	\$7,996,298	\$5,996,623	\$8,780,413	\$7,319,919
Nov	\$6,391,379	\$9,935,002	\$10,784,726	\$11,442,450	\$6,438,010	\$8,896,357	\$9,591,304
Dec	\$5,684,431	\$7,842,382	\$16,004,098	\$18,074,638	\$11,135,695	\$7,185,717	\$6,343,098
Jan	\$7,161,059	\$8,919,061	\$8,599,746	\$10,471,816	\$6,351,447	\$10,557,805	\$8,923,846
Feb	\$4,474,605	\$11,021,848	\$14,522,941	\$6,084,163	\$9,357,716	\$9,685,128	\$9,064,121
Mar	\$6,488,690	\$12,475,230	\$13,113,492	\$7,688,802	\$10,508,710	\$11,520,722	\$8,824,315
Apr	\$6,863,628	\$13,310,325	\$12,189,450	\$5,203,279	\$10,534,679	\$11,548,121	
May	\$9,852,617	\$11,773,314	\$13,578,561	\$6,930,274	\$9,688,258	\$8,749,626	
Jun	\$4,358,656	\$10,834,140	\$10,114,010	\$9,086,521	\$9,405,565	\$9,744,589	
Jul	\$7,708,209	\$17,082,128	\$10,919,647	\$8,467,216	\$12,758,065	\$12,498,650	
Aug	\$15,152,852	\$23,840,764	\$24,082,402	\$20,629,195	\$27,233,089	\$20,959,372	
Total	\$80,401,874	\$138,905,710	\$146,786,811	\$112,378,797	\$119,968,794	\$121,513,626	\$51,441,844



\$771 M

Spent FY 18 – FY 24




COST IMPACT FOR LABOR & MATERIALS BEST PRACTICES

Readjustments & recalibration as we continue to note industry trends.

INDUSTRY TRENDS

- Inflation
- Labor
- Material Cost
- Material Delays
- ENR Construction Escalation 10% 30%



Impacts for spending \$51.4 M

(September 2023 - March 2024)

Approximately \$25,700,000 spent on labor costs





\$ 1 million
of construction projects
involves roughly
\$500,000 in labor
costs

\$500,000 X \$51.4 \$25,700,000

JOBS SUPPORTED VIA CIP

```
5,914
         8.074
 ************************************
 -500
 500
   1500
    2500
      3500
       4500
        5500
          6500
```



Capital Projects have generated approximately

49,652

JOBS
From September 2011
Through Feb 2024

Jobs Created

SPENDING AND EMPLOYMENT

Spending Impact

FY 2024

(to date)

Direct

• Indirect & Induced

Total

\$51.4 M

\$30.8 M

\$82.2 M

Employment Impact

FY 2024

(to date)

Direct (Total)

Indirect & Induced

Total Jobs

2,947

1,474

4,421



ONE-TIME PROJECT IMPACTS

- Direct construction spending associated with CIP projects
- Direct, Indirect/Induced jobs
- More than 4,400 jobs
 supported by construction in
 FY 2024 (through Q2)



915 Hauler Inc. A & A Flooring Limited Company A Brothers Milling, LLC Aaa General Contractors, Llc AB Powers, LLC Abescape Landscaping, LLC Accent Landscape Contractors Inc Control And Equipment Access Environmental, LLC ADCO Contractor Group Aire Systems LLC. Alamo Environmental, Inc. Aldrete Roofing & Construction Limited Liability Company All State Roofing Group Ltd Allen Concrete, LLC Allied Paving Co. Of El Paso, Inc. Alpha Asphalt And Parking Lot Contractors Llc Alpha Building Corporation AM C Interiors American Sealants Incorporated Americhoice construction Llc AM PTX Electric, LP Amstar, Inc. Andrades Contractors Inc Apco Building Specialties Inc. Aquatic Designs And Contruction, Aquatics Exhibits International Inc Door Sa-lutions, Inc. Arizona Courtlines, Inc. Arizona Restaurant Supply Inc Armesa Millwork & Installation, LLC DS Mechanical Contractors Art On Iron Atlas International Laundry LLC Aztec Contractors, Inc. Aztec Masonry And Concrete, Llc B & M Building Services B. Daniels Contractors, L.L.C. Baca Fence, Llc Barraza Code Electric, Inc. Basil Glass, Inc. Bell Irrigation And Landscape Contractors Llc Belt Con Construction, Inc. Best Iron Works And Screens Inc Best Iron Works And Screens, Inc. Black Stallion Contractors, Inc Bomanite Artistic Concrete Border Demolition & Environmental Ep Prime Investment Inc Border Drilling Llc Bow en Industrial Contractors, Inc. Burman Construction Llc Burns & Mcdonald Inc. Caldwell Electrical Contractors, Inc. Flag Corps, Inc. Cartor Construction Casework Solutions Catraar Group, LLC Century Laminating Ltd Dba Century Funk And Company

Sign Builders Classic Millwork & Products, Inc. Columbia Show case & Millwork, Inc. Gorman Moisture Protection Commercial Roofing Systems, Inc. Goytia Enterprises Company Con-tex Construction, Llc. Contractors Tile Plus, Inc. Corner Store Cutting Services Csa Constructors CTXEP Specialty Services Custom Equipment Fabricators (Flying R, LLC) D & H United Fueling Solutions, Inc. Construction Damcon, Lp Dantek Systems Dantex Construction Co. Daw Businesses Inc. Del Mar Contractina, Inc. Delta Structural Technology Llc Desert Contracting L.L.C. Destin Drywall & Paint, Inc Display Services, Inc. Diversified Interiors Division 7 DLC Construction Dmdickason Staff Leasing Door Control Services Dba DH Pace Javie Company Inc Doughtie-lane Llc Dba J P Company Juli Plumbing & Heating DS Plumbing Dustrol, Inc. Edge Concrete Construction Llc El Paso A.R.C Electric El Paso Automated.Llc El Paso Commercial Construction Inc. The Foret Companies El Paso Gypcrete, LLC El Paso J.A.G., Inc. El Paso Parkina Lot Stripina El Paso Staffing El Paso Turnkey Enterprises LLC. Emilio Rigales Painting Empire Roofing, Inc. Ep Integrated Fire Systems & Concepts, Llc Essential Fire Protection Exerplay Inc. Express Employment Professionals Five Star Automatic Fire Protection, Martinez Irrigation & Landscapes, Inc. Mata's Garage Doors & Docks Freedom Connections, Llc Matrix Special Systems Frias Shower Doors And Renovations Meadow Vista Masonry, Inc. Millennium Electrical Contractors Fulcrum Contracting Group LLC Miner LTD

Gamboa Electric Gold Mechanical Inc. Gracen Engineering & Construction, Municipal Emergency Services Inc Grass Masters, Llc Groundbreakers LLC Grux Installs LLC H & H Construction Hardy Hole Drilling Harrington Construction Dba HB HB Welding & Fabricating Henry Trujillo, Inc. Hensel Phelps Construction Co. Hrt Roofing Integrated Fire Systems And Concepts.LLC International Egale Iron City Tab J Ceballos En J.A.N. Cons J.A.R. Co Constru Jace (Sto Lan Las C Lesno Lightin Vfc Longhorn Los Fierro Co Lue vanos Lan Luis Garage Doo Lvr Carpet Center LVR Commercial Flooring Maintenance Unlimited, Inc Major Motion Logistics, Llc Marathon Engineering Corporation Shearman-pease Scale Systems Martinez Bros. Contractors, Llc

MMS Enterprises Modern Iron Works, Inc. Motus Space Solutions Mountain Construction LLC Munoz Sealing And Paving National Restaurant Supply Co. Nationwide Rebar, Inc. Ncc Structures Inc. Noble General Contractors, L.L.C. Norcon Of New Mexico Nvz Construction P & M Caseworks, LLX P & P Industrial Group LLC Dba P & P Suntech Mechanical Inc. P&p Industrial Group People Ready Ir li (ar) d Cr

iams Masonry, Ltd. West Weste Sky Design Concepts, Inc. Southwest Abatement, Inc. Compar Dba:environmental Reconditionina Westside W Woodart Ente. Southwest Decor XL Construction Southwest Metalsmiths, Inc. Southwest Paving, Inc. Zayza Irrigation & L Spartan Reinforcing, Llc Ztex Construction, Inc. Sports Installation

Star Pavers Construction, Inc. Starkist Construction, Llc Storefront Specialties & Glazing Stout Hardwood Floors Co., Inc. Straight Edge Contractors Llc Street Communication, LLC Sun Carpets LLC Sun City Crane & Rigging LLC Sun Management Systems LLC Dba Motorized Sun Solutions Sundt Construction, Inc. Sunlight Enterprises Co., Inc. Sunsets West, Inc. Super Good Movers, Llc Supreme Glass Company Sustainable Security Solutions, Inc Sydney Flooring Solutions Tao Industries, Inc. Dba HAWK Construction T-dyne Contractors,llc lez-giron Roofing p Glass, Inc Barricade Service/Traffic le Service, Inc. riro Blast Llc non Enterprises, Inc. DBA est C & E. LLC Construction Group proporation roup.Inc. se.Inc. Dba Progressive Pool nical Mechanical Contractors oofing & Metal Co. Industrial Sales, Inc. Pavement Sealing, Llc nn Storage Systems

mpany,Llc

gineering Management

Llc

tion,Inc. (Aka VEM AC)

truction

e Inc

tion Co

CITY OF EL PASO

FY 2024 Active Construction **Contracts**

ACCOMPLISHMENT HIGHLIGHTS





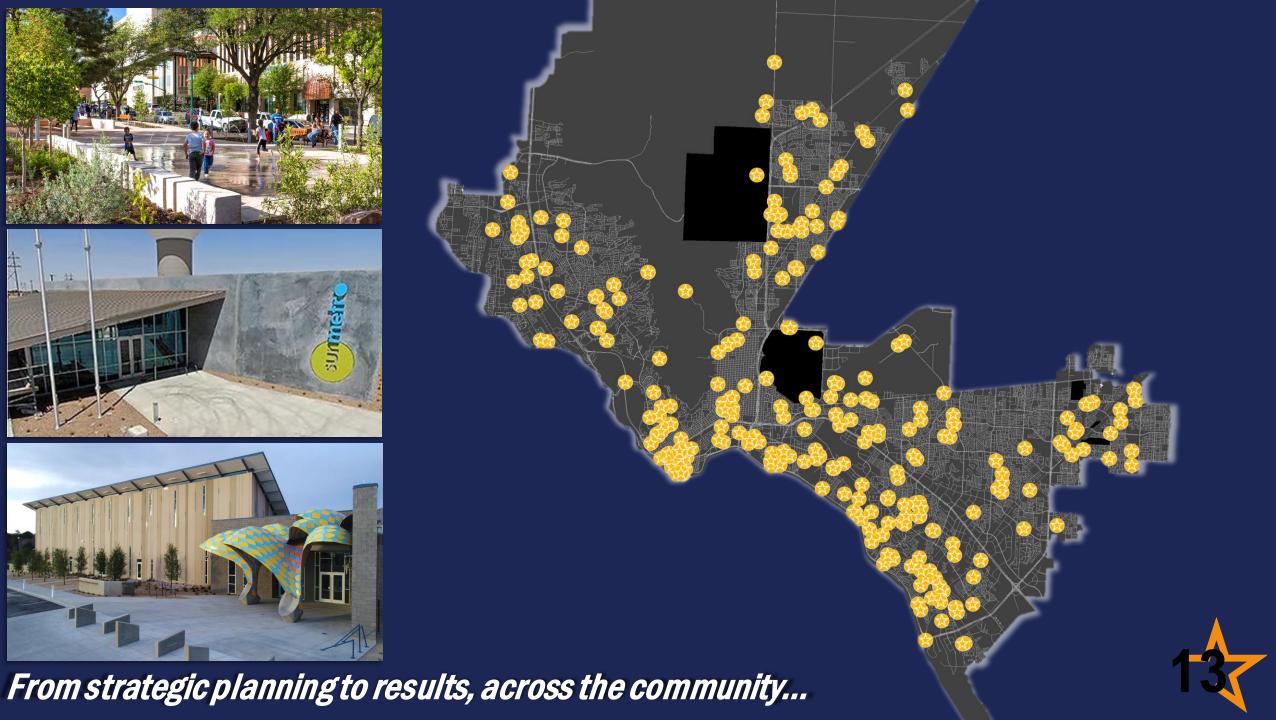
















- NIP Round 5 Projects Scheduled to be complete by fall 2024
- Park Equipment Scheduled to be complete by summer 2024
- Fire Station Renovations In Progress
- Eastside Regional Command Center Scheduled to be complete by Spring 2024
- Mexican American Cultural Center and Children's Museum –
 Grand opening is expected to take place in 2024







FY 2024 TO DATE

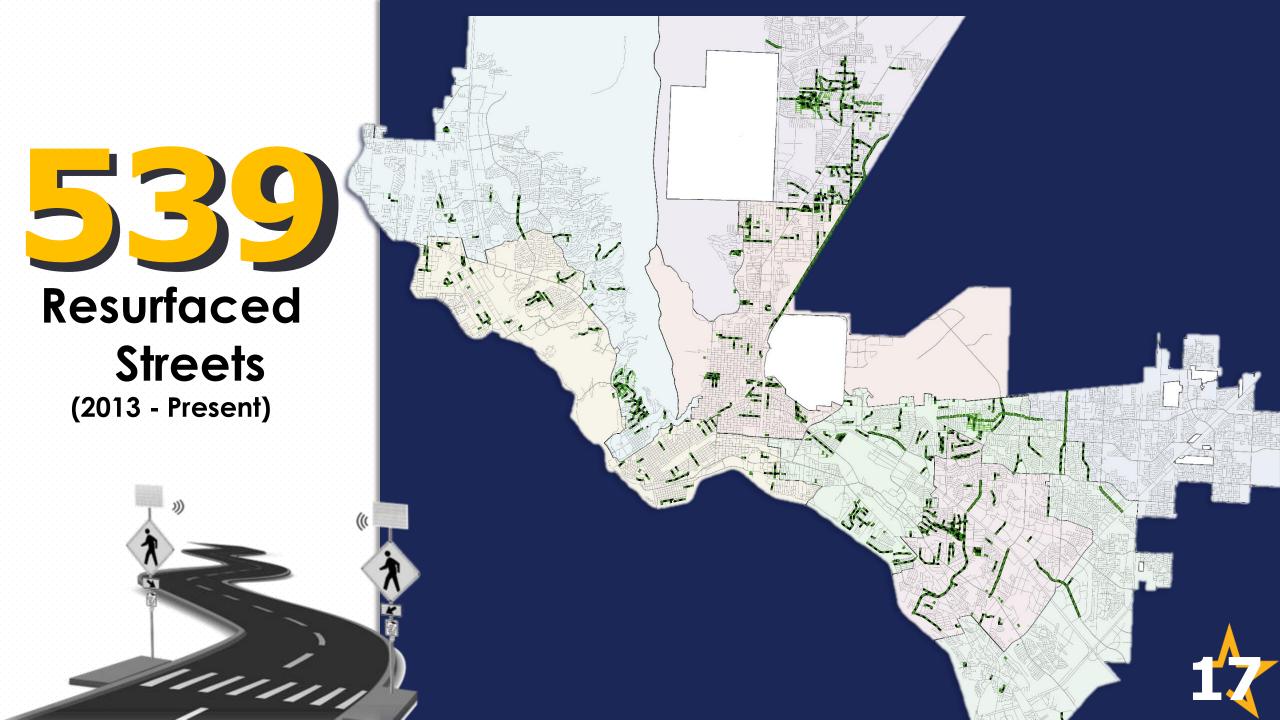


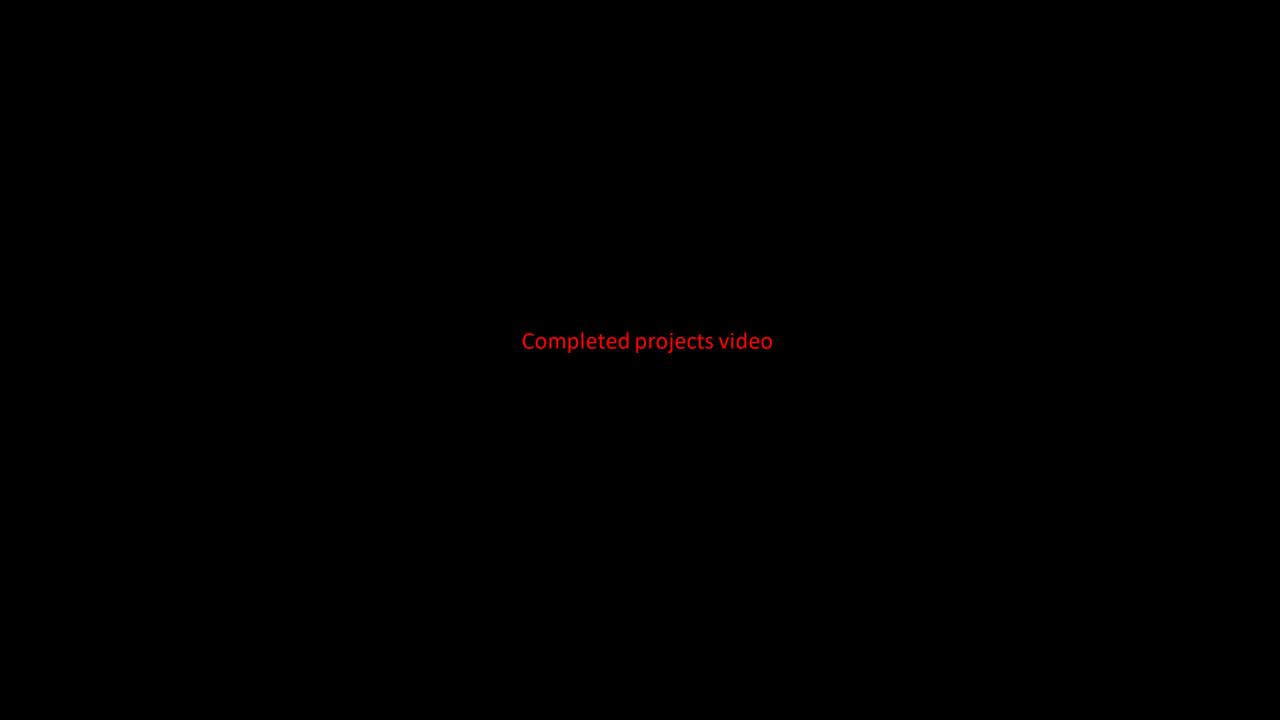
- Blackie Chesher Park Storage Facility
 Improvements
- Broadmoor, Thunderbird, Pinehurst, and Singing Hills Markers- NIP V
- Coach Jack D. Quarles Park Lighting NIP V
- Dorris Van Doren Library Improvements
- Eastside Regional Park Phase I Miscellaneous Exterior/Interior Improvements
- Fire Station 10 Renovation
- Fire Station 19 Renovation
- Fire Station 26 Renovation
- Fire Station 36
- Grandview Recreation Center
- Health Department Roof Replacement
- International Bridges Condition Inspections
- JP Shawver Park Improvements CDBG
- Lowd Reconstruction
- Marina Rios Park (Clark and Cleveland Phase II)
- Marion Manor Park Improvements NIP V
- MCAD Office Renovation
- Normandy Park Lighting-NIP V
- North Skies Park Improvements

- Pat O'Rourke Recreation Center
- Penguin Exhibit and Life Support Project
- Phillipy Reconstruction
- Sea Lion Exhibit Repair and Upgrade
- South Central Phase V (Edna east of Concepcion, Cortez south of Delta)
- Sports Field Lighting Phase 1: Jimmy Ochoa Ball Field; Memo Villareal Ball Field; Nations Tobin Soccer Field
- Stiles Park Improvements NIP V
- Sun City Lights District 2 (Planning Component)
- Sun Metro TOC Renovations
- Sunglow / Lockheed Drive Landscaping
- Sunrise Park Exercise Equipment NIP V
- Ted Houghton Reconstruction
- Todd Ware Park Improvements NIP V
- Training & Instructional Multipurpose Center Pool
- Upper Tom Lea Park Improvements NIP V
- Washington Park Improvements NIP V
- Yarbrough South, George Dieter & Lee Trevino Roadway Lighting and Median Landscape (Phase 1)



FY 2024 Completed Projects (to date)













Capital Plan	Approval Date	Fund	Budget	Expenses	Pre-Encumbered	Encumbered	Remaining Budget
2012 Quality of Life Prop 1 (Park/Zoo)		4800	\$245,728,955	\$217,115,020	\$201,848	\$3,576,700	\$24,835,387
2012 Quality of Life Prop 2 (Lib/MCAD)	11/6/12	4800	\$51,064,126	\$45,993,120	\$77,946	\$1,919,074	\$3,073,986
Multi-Purpose Center (MPC)	11/6/12	4800	\$176,456,919	\$17,470,002	\$246,969	\$5,290,607	\$153,449,341
2019 Public Safety Bond	11/5/19	4820	\$413,122,650	\$73,725,551	\$11,004,705	\$14,415,799	\$313,976,595
Community Progress Bond	11/8/2022	4825	\$272,480,000	\$5,478,136	\$2,261,748	\$11,655,544	\$253,084,573
2012 Street Infrastructure	6/26/12	4740	\$218,400,000	\$198,872,704	\$ O	\$3,747,335	\$15,779,962
2017 Capital Plan	8/7/17	4741	\$71,500,000	\$59,020,493	\$318,748	\$2,682,876	\$9,477,883
2018 CIP-Eastside Sports Complex Phase II	12/19/17	4744	\$14,532,000	\$11,897,313	\$0	\$2,390,786	\$243,901
*2018 Capital Plan	12/18/17	4743	\$76,735,148	\$54,370,424	\$70,170	\$6,203,868	\$16,090,687
*2019 Capital Plan	4/30/18	4745	\$112,080,000	\$66,027,520	\$1,927,053	\$9,377,003	\$34,748,424
2020 Capital Plan	12/10/19	4746	\$46,026,015	\$20,974,283	\$8,000	\$10,305,673	\$14,738,059
Total	-	-	\$1,698,125,813	\$770,944,564	\$16,117,196	\$71,565,264	\$839,498,789



2012 Quality of Life Bond Update

2012 Quality of Life Bonds \$473,250,000









Quality of Life Bond	Approval Date	Fund	Budget	Expenses	Pre-Encumbered	Encumbered	Remaining Budget
2012 Quality of Life Prop 1 (Park/Zoo)	11/6/2012	4800	\$245,728,955	\$217,115,020	\$201,848	\$3,576,700	\$24,835,387
2012 Quality of Life Prop 2 (Lib/MCAD)	11/6/2012	4800	\$51,064,126	\$45,993,120	\$77,946	\$1,919,074	\$3,073,986
Multi-Purpose Center (MPC)	11/6/2012	4800	\$176,456,919	\$17,470,002	\$246,969	\$5,290,607	\$153,449,341

Project Phase	Pre-Design	Design	Bidding	Construction	Completed
Number of Projects	1	4	2	18	207

Project in Planning

Project\$	District	Estimate	Construction Start
MPC	DTWN	\$180,000,000	TBD
	TOTAL	\$180,000,000	

5 Projects in Design

Project	District	Estimate	Construction Start
Central Flat Fields	2	\$4,762,528	TBD
Paved Trails - Tierra Del Este	5	\$288,885	Early 2025
Paved Trails-Mountain to River Trails System	1	\$872,000	Early 2025
Paved Trails - Valley Creek Access	1	\$79,360	Early 2025
South American Pavilion Improvements Ph II	Zoo	\$1,507,101	Winter 2025
	TOTAL	\$7,509,874	

2 Projects in Bidding

Project	District	Estimate	Construction Start
Bear Ridge	1	\$160,000	Early 2025
East Cave Park Improvements - NIP V	5	\$216,480	Spring 2024
	TOTAL	\$376,480	










18 Projects in Construction

Project	District	Estimate	Construction Completion
Animal Holding II	ZOO	\$1,430,036	Spring 2024
Children's Museum (La Nube)	DTWN	\$39,250,000	Spring 2024
Coyote Park Basketball Court - NIP V	5	\$191,400	Summer 2024
Eastside Regional Park Phase 2 Modular Play Structure (Installed at Eastside Sports Complex)	5	\$750,000	Spring 2024
Galapagos Exhibit	ZOO	\$561,923	Summer 2024
J.P. Shawver Modular Play Structure	7	\$1,500,000	Spring 2024
Komodo Dragon Exhibit	ZOO	\$3,720,928	Spring 2025
Leopard and Elephant Exhibit Renovations	ZOO	\$554,605	Fall2024
Little River Park- NIP V	1	\$203,060	Spring 2024
MCAD History Museum Humidifier Replacement	DTWN	\$500,000	Summer 2024
Memorial Park Lighting - NIP V	2	\$46,200	Fall 2024
Mexican American Cultural Center	DTWN	\$25,320,000	Spring 2024
Modesto Gomez Park	2	\$2,400,000	Summer2024
Palisades Trailhead	8	\$300,000	EPWU
Paved Trails - Rio Grande Trail North	1	\$689,004	Summer 2024
Rancho Del Sol Park Improvements - NIP V	6	\$290,833	Summer 2024
Veterans Recreation Center	4	\$1,500,000	Spring 2024
	TOTAL	\$79,207,989	





NATION 0 "









2019 PUBLIC SAFETY BONDEP \$413,100,000 M



Capital Plan	Approval Date	Fund	Budget	AmountIssued	Remaining Authorization	YTD Expenses
2019 Public Safety Bond	11/5/2019	4820	\$413,122,650	\$73,725,551	\$11,004,705	\$14,415,799

Project Phase	Pre-Design	Design	Bidding	Construction	Completed
Number of Projects	3	4	11	3	12

3 Projects in Pre-Design

Project	District	Estimate	Construction Start
Police Department Central Regional Command	3	\$23,616,000	Early 2026
Police Department Headquarters	4	\$75,976,000	TBD
Northeast Regional Command Center Renovation	4	\$11,338,464	Summer 2025
	TOTAL	\$110,930,464	

4 Projects in Design

Project	District	Estimate	Construction Start
Fire Station 15 Renovation	1	\$1,997,847	Spring 2024
Fire Station 24 Renovation	7	\$1,932,949	Summer 2024
Fire Station 20 Renovation	3	\$1,435,228	Winter 2024
Fire Station 23 Renovation	4	\$1,525,245	Fall 2024
	TOTAL	\$6,891,269	



2019 Public Safety Bond Active Projects

11 Projects in Bidding

Project	District	Estimate	Construction Start
Fire Station 22 Renovation	8	\$6,055,433	Fall 2024
Police Department Training Academy and Logistics Center	4	\$19,900,000	Winter 2024
Fire Department Training Academy and Vehicle Maintenance Repair and Supply Acquisition / Distribution Center	4	\$29,600,000	Winter 2024
Fire Station 18 Renovation	7	\$991,688	Winter 2025
Fire Station 25 Renovation	3	\$2,789,361	Fall 2024
Fire Department Headquarters	4	\$29,600,000	Winter 2024
Fire Station 38	5	\$11,328,000	Summer 2024
FD Special Team Station	8	\$23,919,244	Early 2025
	TOTAL	\$124,183,726	

3 Projects in Construction


Project	District	Estimate	Construction Start
Fire Station 14 Renovation	2	\$674,326	Fall 2024
Police Department Eastside Regional Command Center	5	\$38,600,000	Spring 2024
Fire Station 16 Renovation	2	\$1,399,450	Winter 2024
	TOTAL	\$40,673,776	



2019 Public Safety Bond Active Projects

COMMUNITY PROGRESS BOND \$272,480,000







Capital Plan	Approval Date	Fund	Budget	Expenses	Pre-Encumbered	Encumbered	Remaining Budget
Community Progress Bond		4825	\$272,480,000	\$5,478,136	\$2,261,748	\$11,655,544	\$253,084,573

Project Phase	Pre-Design	Design	Bidding	Construction	Completed
Number of Projects	3	8	6	9	0

3 Project in Pre-Design

Project	District	Budget	Construction Start
All-Abilities Playground: Program, Theme, Community Engagement & Site Selection	CW	\$10,000,000	Community Engagement
Airway Extension	3	\$12,497,886	Spring 2025
Resler Extension	1,8	\$19,316,402	Spring 2025
	TOTAL	\$41,814,288	

8 Project in Design

Project	District	Budget	Construction Start
Alameda & Polo Inn Traffic Signal	3	\$907,679	Spring 2025
Hondo Pass Reconstruction	4	\$5,080,000	Partnership with EPW
Montwood Extension	5	\$20,185,712	TBD
Pebble Hills Reconstruction	5, 6, 3	\$12,370,000	Fall 2024
Redd & Gus Rails Traffic Signal	1	\$907,679	Spring 2025
Tierra Este & RC Poe Traffic Signal	5	\$907,679	Spring 2025
Vista Del Sol Reconstruction	7	\$8,040,000	Early 2025
Yarbrough & San Paulo Traffic Signal	3, 7	\$907,679	Spring 2025
	TOTAL	\$49,306,428	



Community Progress Bond

6 Projects in Bidding

Project	District	Budget	Construction Start
Capistrano Bleachers Canopy	7	\$500,000	Spring 2024
Frontera & Roxberry School Flasher	1	\$874,600	Winter 2024
Hawkins & WH Burges Traffic Signal	3	\$874,600	Winter 2024
PDN Rd. & Northern Pass Traffic Signal	1	\$874,600	Winter 2024
PDN Rd. & West Town Entrance Traffic Signal	1	\$874,600	Winter 2024
Veterans Park Bleachers Canopy	4	\$500,000	Summer 2024
	TOTAL	\$4,498,400	

9 Projects in Construction

Project	District	Budget	Construction Completion
Edgemere and Tierra Dorada traffic signal	5	\$884,000	Winter 2024
Edgemere and Tim Foster traffic signal	5	\$874,600	Fall 2024
Marty Robbins Bleachers Canopy	6	\$500,000	Spring 2024
Mesa Hills and Cabaret traffic signal	8	\$884,000	Spring 2025
Pebble Hills and Tierra Mina traffic signal	5	\$884,000	Summer 2024
Pebble Hills and Tim Foster traffic signal	5	\$884,000	Summer 2024
Rich Beem and Ralph Seitsinger traffic signal	5	\$884,000	Spring 2024
Sean Haggerty and Rushing traffic signal	4	\$884,000	Summer 2024
Ventana and Tierra Este traffic signal	5	\$884,000	Fall 2024
	TOTAL	\$7,562,600	




Community Progress Bond

2012 STREET CIP \$218,400,000







Capital Plan	Approval Date	Fund	Budget	Expenses	Pre-Encumbered	Encumbered	Remaining Budget
2012 Street Infrastructure	6/26/2012	4740	\$218,400,000	\$198,872,704	\$0	\$3,747,335	\$15,779,962

Project Phase	Design	Bidding	Construction	Completed
Number of Projects	0	0	2	63 + 3 NTMP

2 Projects in Construction

Project	District	Budget	Construction Completion
Canterbury Trail	1	\$1,302,300	Summer 2024
Padilla Reconstruction	6	\$2,249,005	Summer 2024
	TOTAL	\$3,551,305	



2012 Street CIP

63 + 3 NTMP Completed Projects

Alicia Drive Reconstruction	Lomaland Reconstruction	Redd Road Median Landscape and Lighting
Annie Reconstruction	Love Rd Property Acquisition	Rich Beem Street Lighting
Barker Reconstruction	Lowd Reconstruction	Rim at Hague Intersection Improvements
Central at Paisano	Manor Reconstruction	Riverbend Phase III
Cielo Vista Sidewalk Repair	Mauer Road NTMP	Robinson Reconstruction Phase I
Davis Reconstruction	MCA Quiet Zones	Robinson Reconstruction Phase II
Deer Ave NTMP	McCune Reconstruction	Snelson Reconstruction
Edgemere Parkway	Mesquite Hills Street Lighting	South Central Phase 2 - Encino (North of Delta), DeVargas, Cortez(North of Delta) Reconstruction (3)
Edgemere Trail Widening, Lighting and Landscape Improvements	Mimosa Reconstruction	South Central Phase 3 - Encino (South of Delta), Elena, Feliz Reconstruction (2)
Ethel Reconstruction	Monroe 2-way conversion	South Central Phase 4 - Edna(West of Concepcion), Dolan Reconstruction (2)
Flower Reconstruction	Montoya Heights Sidewalk	South Central Phase 5 - Edna(East of Concepcion), Cortez (South of Delta) Reconstruction (2)
Geiger, Cardis, Malaga Reconstruction	New Haven Reconstruction	Springwood Traffic Calming
Gene Torres NTMP	Paddlefoot Reconstruction	Sunglow Landscaping
Glenwood Reconstruction	Pebble Hills Extension	Teramar Reconstruction
Holly Reconstruction	Pendale Reconstruction	Toni, Mary Jeanne, Yvonne Reconstruction
Independence Trail and Amenities (2)	Phillipy Reconstruction	University Pedestrian Improvements
James Reconstruction	Princeton, Tullane, Valleyview Reconstruction (3)	Van Buren 2-way conversion
John Hayes Arterial Lighting	Ramos Reconstruction	Viscount Boulevard Roadway Lighting and Median Landscape
Kernel Reconstruction	RC Poe and Edgemere Roundabout	Yarbrough North Lightning and Median Landscape
Little Flower Reconstruction	454464846484646	



2012 Street CIP

33

2017 CAPITAL PLAN \$71,500,000







Capital Plan	Approval Date	Fund	Budget	Expenses	Pre-Encumbered	Encumbered	Remaining Budget
2017 Capital Plan	8/7/2017	4741	\$71,500,000	\$59,020,493	\$318,748	\$2,682,876	\$9,477,883

Project Phase	Design	Bidding	Construction	Completed
Number of Projects	1	0	4	60

1 Project in Design

Project	District	Budget	Construction Start
Eastside Regional Park Phase 2	5	\$12,940,373	Early 2025
	TOTAL	\$12,940,373	

4 Projects in Construction

Project	District	Budget	Construction Completion
Doniphan and Bird Signal	1	\$918,000	Winter 2024
Doniphan and West Green Signal	1	\$849,000	Winter 2024
MCAD Art Museum HVAC Chiller Replacement	DTWN	\$958,976	Fall 2024
Rojas Widening	6	\$12,940,373	Fall 2024
	TOTAL	\$15,666,349	



2017 Capital Plan

60 Completed Projects

Alameda and Whittier Signal	Marcus Uribe and Sean Haggerty Signal	Rester and Nardo Goodman Signal
Chamizal Pedestrian Enhancements Phase I	New Fire Trucks and Ambulance	Resler and Northern Pass Signal
Chamizal Pedestrian Enhancements Phase II	Non-Public Safety Vehicles	Rich Beem-Edgemere Roundabout
Cohen Stadium Canopy	North Loop and Lafayette Signal	Rio del Norte Intersection Improvements
Delta Bridge Reconstruction	Northgate (Metro 31) Transit Oriented Development - Floodplain Mitigation	San Jacinto Visitor's Center
Design of 2 nRegional Acquatic Facilities	Northgate Removal from Flood Plain	Schuster and El Paso Signal
District 2 Lost Kingdom Water Park	Northwestern and Helen of Troy Signal	Silver Springs and Shadow Mountain Signal
District 7 Chapoteo Neighborhood Water Park	Paseo de las Luces	Spray Parks Enhancements - Marty Robins D6
Eastside Regional Park Phase 1: Oasis Water Park Recreation Center 50 Meter Pool	PCI Study	Spray Parks Enhancements - Pavo Real D7
Eastside Sports Complex Design/Build Phase 1	Pebble Hills and Rich Beem Signal	Spray Parks Enhancements - Salvador Rivas Spray Park D5
Eastside Regional Park Phase I – Interior / Exterior Improvements	Pebble Hills and Sun Fire Signal	Spray Parks Enhancements - Sue Young D4
Fire Station 15 Roof Replacement	Pellicano and Michelangelo Signal	Sun City Lights - District 5
Fire Station 21	Playa Drain Shared Use Path PM	Tierra Cortez and Tierra Este Signal
Fire Station 7 and 15 Restrooms	Police Department Facilities Master Plan	Zaragoza and John Hayes Signal
Kenworthy and Sun Valley Signal	Police Department Parking Improvements	Zaragoza POE, Winn Road, Pan American Dr Improvements
Marina Rios Park (Clark & Cleveland Phase II)	Police Fleet Replacement	



2017 Capital Plan

2018 CAPITAL PLAN \$76,735,148









Capital Plan A	pproval Date	Fund	Budget	Expenses	Pre-Encumbered	Encumbered	Remaining Budget
2018 Capital Plan	12/18/2017	4743	\$76,735,148	\$54,370,424	\$70,170	\$6,203,868	\$16,090,687

Project Phase	Design	Bidding	Construction	Completed
Number of Projects	1	0	2	23

1 Project in Design

Project	District	Budget	Construction Start	
Railroad Reconstruction	4 \$13,777,436 Summer		Summer 2026	
	TOTAL	\$13,777,436		

2 Projects in Construction

Project	District	Budget	Construction Completion	
Leo Cancellare Pool Rehabilitation	8	\$2,799,155	Spring 2024	
Schuster Reconstruction	8	\$8,308,723	Summer 2024	
	TOTAL	\$11,107,878		




23 Completed Projects


Alabama Bridge Reconstruction	Downtown Sidewalks
Bicycle Connectivity Phase I	Far East Transfer Center
Bicycle Connectivity Phase II	Hawkins Reconstruction
Brian Ray Reconstruction	Montana Pedestrian Enhancement
Chamizal Pedestrian Enhancements Phase II	Montana Rapid Transit System
Davis Bridge Reconstruction	Street Median Parkway and Landscaping
Delta Bridge Reconstruction	Ted Houghton Reconstruction
District 4 Neighborhood Water Park	



2019 CAPITAL PLAN \$112,080,000







Capital Plan	Approval Date	Fund	Budget	Expenses	Pre-Encumbered	Encumbered	Remaining Budget
2019 Capital Plan	4/30/2018	4745	\$112,080,000	\$66,027,520	\$1,927,053	\$9,377,003	\$34,748,424

Project Phase	Design	Bidding	Construction	Completed
Number of Projects	8	4	3	12

8 Project in Design

Project	District	Budget	Construction Start
Hunter, McCombs, Trawood, and Rojas Arterial Lighting	3, 4, 6, 7	\$7,909,000	TBD
Piedras Reconstruction Phase I & Sun City Lights D2	2	\$1,829,388	Spring 2025
Resler and Edgemere Arterial Lighting	1, 3, 6, 5, 8	\$13,288,000	TBD
	TOTAL	\$23,026,388	

4 Projects in Bidding

Project	District	Budget	Construction Start
Sunland Park, Shadow Mt. / Westwind / Redd Road Phase II / Executive Center Roadway Lighting & Landscape Improvements	1, 8	\$10,727,200	Fall 2024
	TOTAL	\$10,727,200	

3 Projects in Construction

Project	District	Budget	Construction Completion
Pebble Hills / Airport Road / Vista Del Sol Roadway Lighting & Landscape Improvements	3, 6, 7	\$7,455,500	Spring 2024
	TOTAL	\$7,455,500	





Cohen Stadium Demolition	Pellicano Dr, Railroad Dr, Cotton Street Median Improvements
East Side Master Plan	San Jacinto Visitor's Center
El Paso's Citywide Wayfinding Ph I	Sun City Lights D2 (Planning Component0
Liz Morayma Gonzalez Park	Yarbrough South, George Dieter & Lee Trevino Roadway Lighting and Median Landscape (Phase 1)

Projects may repeat under various programmed if funded by multiple sources





Capital Plan	Approval Date	Fund	Budget	Expenses	Pre-Encumbered	Encumbered	Remaining Budget
2020 Capital Plan	12/10/2019	4746	\$46,026,015	\$20,974,283	\$8,000	\$10,305,673	\$14,738,059

Project Phase	Pre-Design/ Design	Bidding	Construction	Completed
Number of Projects	2	0	13	20

2 Projects in Pre-Design / Design

Project	District	Budget	Construction Start
Animal Shelter Facilities Upgrade	3	\$8,411,902	Summer 2024
Sun City Lights - D3 MCA	3	\$1,060,800	TBD
	TOTAL	\$9,472,702	

13 Projects in Construction

Project	District	Budget	Construction Completion	
Animal Shelter HVAC Improvements	3	\$2,676,751	Summer 2024	
Chelsea Pool Pocket Park	2	\$1,479,296	Summer 2024	
Edgemere and Tierra Dorada traffic signal	5	\$884,000	Early 2025	
Edgemere and Tim Foster traffic signal	5	\$874,600	Winter 2024	
Mesa Hills and Cabaret traffic signal	8	\$884,000	Early 2025	
Modesto Gomez Park	2	\$2,400,000	Summer 2024	
Pebble Hills and John Hayes traffic signal	5	\$884,000	Summer 2024	
Pebble Hills and Tierra Mina traffic signal	5	\$884,000	Summer 2024	
Pebble Hills and Tim Foster traffic signal	5	\$884,000	Early 2024	
Rich Beem and Ralph Seitsinger traffic signal	5	\$884,000	Spring 2024	
Sean Haggerty and Rushing traffic signal	4	\$884,000	Summer 2024	
Sports Field Lighting Phase 2: Modesto Gomez Park	2	\$650,000	Summer 2024	
Ventana and Tierra Este traffic signal	5	\$884,000	Fall 2024	
	TOTAL	\$15,152,647		





Alameda Corridor Plan (Planning Documents)	Montana RTS Airport
Bicycle Connectivity Phase I	Nations Tobins Pool & Sports Center Roof Replacement
Chelsea Pool Demolition	Sports Field Lighting - Capistrano Ball Field
City 2 HVAC	Sports Field Lighting (Veterans, Nations Tobin, Capistrano)
Demolition Delta Yard Structures	Sports Field Lighting Phase 1: Jimmy Ochoa Ball Field; Memo Villareal Ball Field; Nations Tobin Soccer Field
Far East Transfer Center	Upgrade to City 1 HVAC System
Fiscal Model - Market Analysis (Planning Documents)	West side Pool
Montana Rapid Transit System	Zaragoza and Golden Gate traffic signal (Design Only - Construction by TXDOT)

Projects may repeat under various programmed if funded by multiple sources



EASTSIDE SPORTS COMPLEX PHASE II \$14,532,000









Capital Plan	Approval Date	Fund	Budget	Expenses	Pre-Encumbered	Encumbered	Remaining Budget
2018 CIP – Eastside Sports Complex Phase II	12/19/2017	4744	\$14,532,000	\$11,897,313	\$0	\$2,390,786	\$243,901

Project in Construction

Project	District	Construction Completion
Eastside Sports Complex Phase II	5	Fall 2024

MISSION



Deliver exceptional services to support a high quality of life and place for our community.

VISION



Develop a vibrant regional economy, safe and beautiful neighborhoods and exceptional recreational, cultural and educational opportunities powered by a high performing government.



VALUES

Integrity, Respect, Excellence, Accountability, People

MISIÓN



Brindar servicios excepcionales para respaldar una vida y un lugar de alta calidad para nuestra comunidad

VISIÓN



Desarrollar una economía regional vibrante, vecindarios seguros y hermosos y oportunidades recreativas, culturales y educativas excepcionales impulsadas por un gobierno de alto desempeño



VALORES

Integridad, Respeto, Excelencia, Responsabilidad, Personas

