



Hon. Yahara Lisa Gutierrez

Family District Court, 65th Judicial District
Chairman of the Juvenile Board



Rosie Medina

Chief Juvenile Probation Officer
El Paso County Juvenile Probation Department



Marc Marquez

Deputy Chief of Juvenile Services
El Paso County Juvenile Probation Department



Linda Garcia

Deputy Chief of Juvenile FacilitiesEl Paso County Juvenile Probation Department



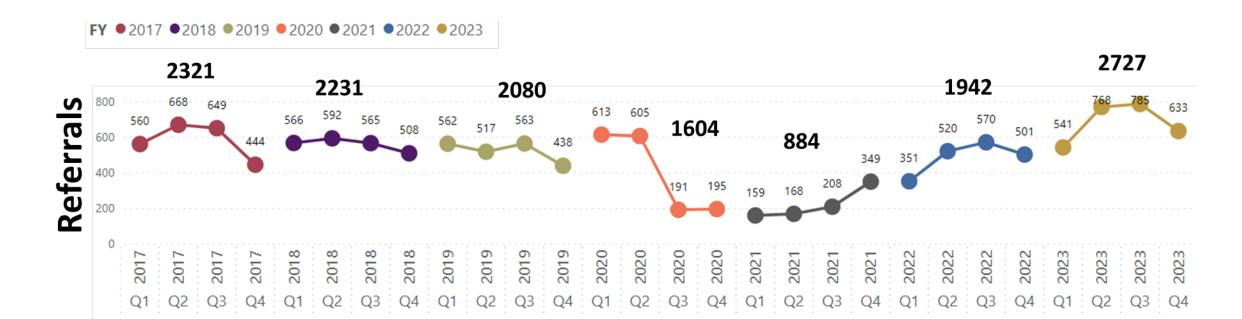
Albert Mendez III

Deputy Chief of Finance & Support
El Paso County Juvenile Probation Department



TRANSFORMING JUVENILE JUSTICE INITIATIVE TIMELINE

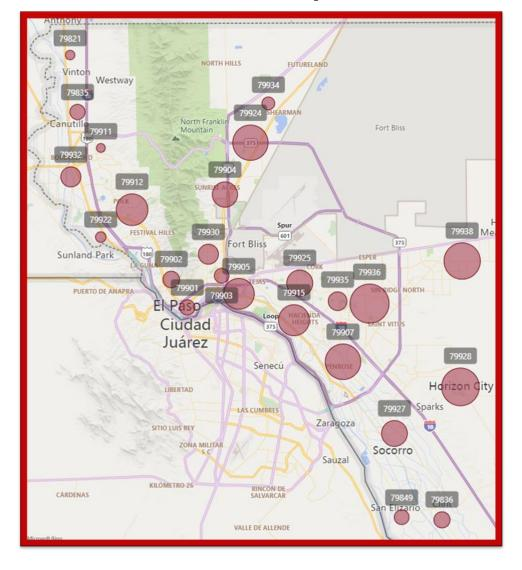




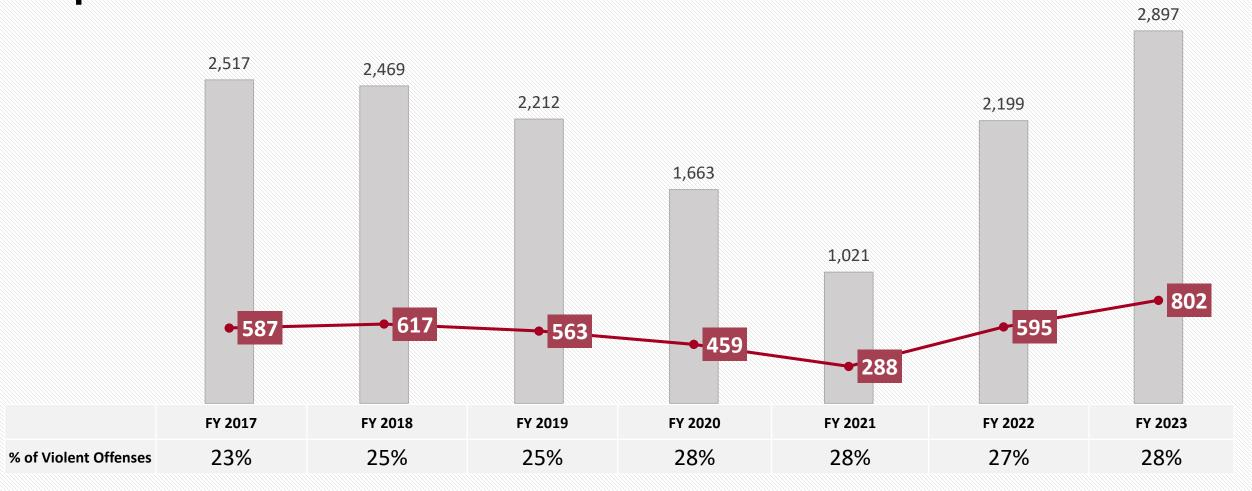
2017	2018	Change	2019	Change	2022	Change	2023	Change	Average Change
657	627	-5%	641	2%	784	22%	995	26.9%	12%
396	407	3%	417	2%	319	-24%	488	53%	9%
160	181	13%	151	-17%	135	-11%	138	2%	-3%
156	123	-21%	146	19%	107	-27%	137	28%	-0.3%
108	131	21%	162	24%	88	-46%	65	-26%	-7%
209	195	-7%	137	-30%	148	8%	226	53%	6%
13	36	177%	179	397%	377	111%	618	64%	187%
2	27	1250%	224	730%	948	323%	1529	61%	591%
420	329	-22%	315	-4%	145	-54%	119	-18%	-24%
302	318	5%	274	-14%	117	-57%	67	-43%	-27%
	657 396 160 156 108 209 13 420	657 627 396 407 160 181 156 123 108 131 209 195 13 36 2 27 420 329	657 627 -5% 396 407 3% 160 181 13% 156 123 -21% 108 131 21% 209 195 -7% 13 36 177% 2 27 1250% 420 329 -22%	657 627 -5% 641 396 407 3% 417 160 181 13% 151 156 123 -21% 146 108 131 21% 162 209 195 -7% 137 13 36 177% 179 2 27 1250% 224 420 329 -22% 315	657 627 -5% 641 2% 396 407 3% 417 2% 160 181 13% 151 -17% 156 123 -21% 146 19% 108 131 21% 162 24% 209 195 -7% 137 -30% 13 36 177% 179 397% 2 27 1250% 224 730% 420 329 -22% 315 -4%	657 627 -5% 641 2% 784 396 407 3% 417 2% 319 160 181 13% 151 -17% 135 156 123 -21% 146 19% 107 108 131 21% 162 24% 88 209 195 -7% 137 -30% 148 13 36 177% 179 397% 377 2 27 1250% 224 730% 948 420 329 -22% 315 -4% 145	657 627 -5% 641 2% 784 22% 396 407 3% 417 2% 319 -24% 160 181 13% 151 -17% 135 -11% 156 123 -21% 146 19% 107 -27% 108 131 21% 162 24% 88 -46% 209 195 -7% 137 -30% 148 8% 13 36 177% 179 397% 377 111% 2 27 1250% 224 730% 948 323% 420 329 -22% 315 -4% 145 -54%	657 627 -5% 641 2% 784 22% 995 396 407 3% 417 2% 319 -24% 488 160 181 13% 151 -17% 135 -11% 138 156 123 -21% 146 19% 107 -27% 137 108 131 21% 162 24% 88 -46% 65 209 195 -7% 137 -30% 148 8% 226 13 36 177% 179 397% 377 111% 618 2 27 1250% 224 730% 948 323% 1529 420 329 -22% 315 -4% 145 -54% 119	396 407 3% 417 2% 319 -24% 488 53% 160 181 13% 151 -17% 135 -11% 138 2% 156 123 -21% 146 19% 107 -27% 137 28% 108 131 21% 162 24% 88 -46% 65 -26% 209 195 -7% 137 -30% 148 8% 226 53% 13 36 177% 179 397% 377 111% 618 64% 2 27 1250% 224 730% 948 323% 1529 61% 420 329 -22% 315 -4% 145 -54% 119 -18%

Zip Code	Total Offenses	Percentage
79936	3257	10.38%
79924	3123	9.95%
79938	3026	9.64%
79928	2746	8.75%
79907	2480	7.90%
79905	2228	7.10%
79915	1974	6.29%
79912	1814	5.78%
79904	1565	4.99%
79925	1286	4.10%
79927	1216	3.87%
79930	995	3.17%
79901	662	2.11%
79853	627	2.00%
79932	618	1.97%
79935	604	1.92%
79902	575	1.83%
79934	508	1.62%
79849	438	1.40%
79903	417	1.33%
79836	294	0.94%
79835	242	0.77%
79821	156	0.50%
79838	126	0.40%
79922	123	0.39%
79911	70	0.22%

Offenses by Area

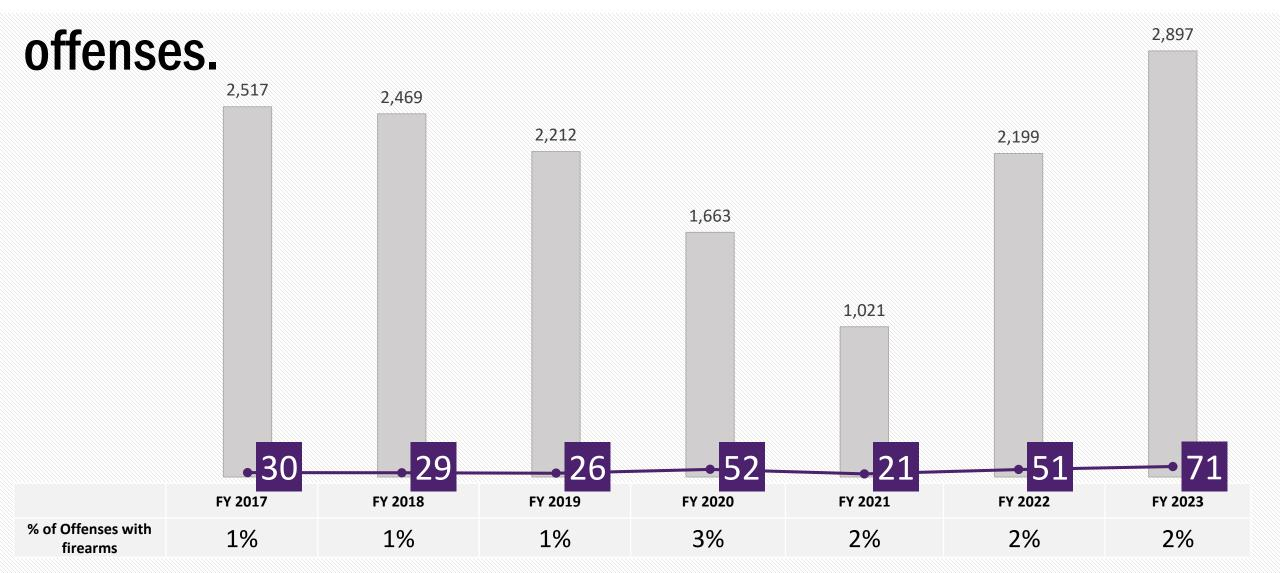


The Historical Average on Violent Offenses (since FY 2017) has remained around 26%, compared to the overall Arrests.



^{*} Violent Offenses Referred to the El Paso County Juvenile Probation Department include: Homicide, Attempted Homicide, Sexual Assault, Robbery, Assaultive, and Weapon Offenses

The Historical Average of Firearm Offenses is of 2% of the overall referred





Diversion and Prevention

Goal: Enhance diversion and prevention services to increase number of youths diverted.

- Administering a risk assessment at the initial Intake Appointment to guide diversion decisions.
- Sequential Intercept Model Mapping (SIM): working with the Paso del Norte Foundation and the Meadows Policy Institute on mapping different diversion points through cross-systems collaboration.
- Piloting a partnership with YISD and SISD on enhancing school-based prevention and intervention services that will lead to more youth being diverted.
- Implementation of community led conference committees to assist with providing service coordination to youth placed in diversion programs and serve as juvenile justice navigators/mentors for families entering the juvenile justice system.



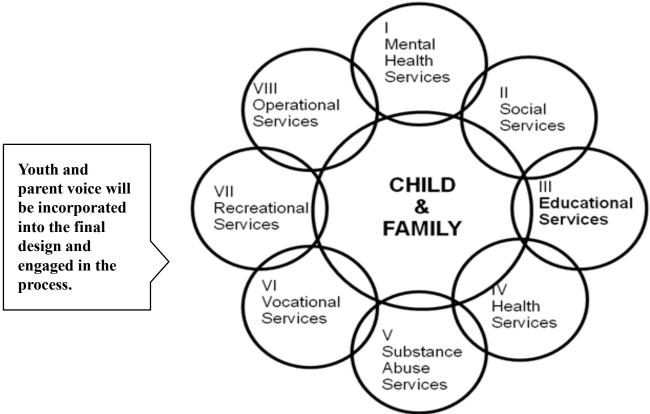
Court Orders

Goal: Design court orders that empower families, simplify and decrease number of terms and personalize each court order to the needs of the youth and family to include decreasing detention rates and modification rates.

- Research of several jurisdictions and different counties within Texas, Illinois, and California for guidance on changing our Judgment of Probation.
- Focus Groups have been created to survey youth and families for feedback with the assistance of UTEP interns.
- The new Court order will be easy to read, family driven language, and consists of 1-page.
- Implementation (pilot) will begin on March 1, 2024.
- The Department will be tracking outcome measures regarding violations of probation (modifications) filed based on new court order, new offense referrals for youth on probation, and number of youth detained/removed from the community.



HOLISTIC SYSTEM OF CARE



<u>Goal</u>: The engagement and integration of community partners to create a holistic system of care for juvenile justice involved youth. <u>Pilot target area</u>: 79924. We are in the formulation phase and have identified key stakeholders: Child Guidance Center, Job Corps, El Paso Human Services, Workforce Solutions, the Boys and Girls Club (pending) the YMCA (pending), School Districts, Emergence Health Network, Paso del Norte Center/Meadows Foundation and law enforcement.



