

FY 2024 Appraisal Roll, Collection Rate, No-New Revenue Rate and Voter Approval Rate

July 31, 2023

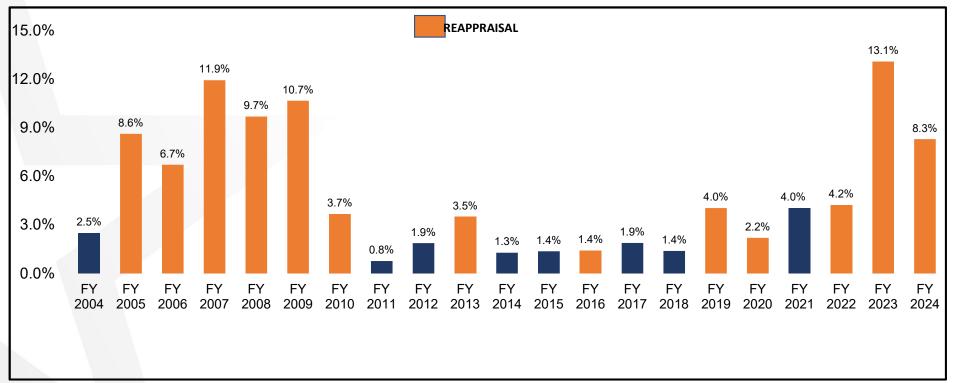
Agenda

- FY 2024 Certified Appraisal Roll
- Certified Collection Rate
- No-New-Revenue Rate
- Voter-Approval Rate



Taxable Assessed Values





^{*}FY 2024 Certified Appraisal roll was received on July 25, 2023.



Total Taxable Values



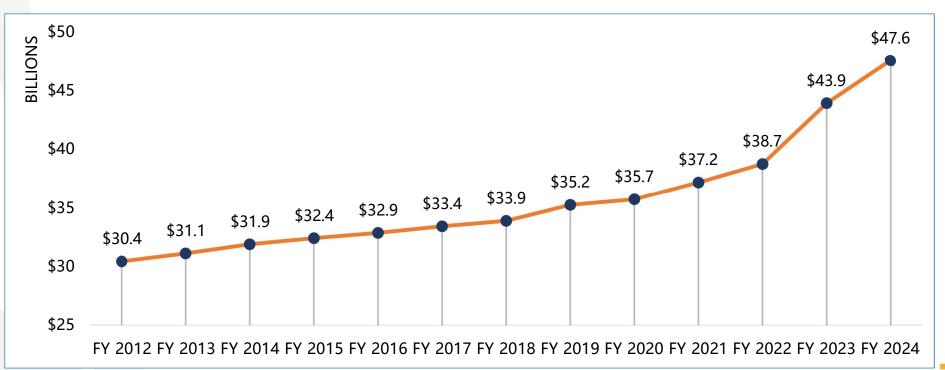
		FY 2023 Certified	FY 2024 Certified	\$ Change	% Change
Appraised Property		\$59,479,246,195	\$65,385,944,418	\$5,906,698,223	9.93%
Homestead Cap	-	\$3,775,571,508	\$4,237,819,298	\$462,247,790	12.24%
Assessed Property	=	\$55,703,674,687	\$61,148,125,120	\$5,444,450,433	9.77%
Exemptions Amount	-	\$11,796,996,664	\$13,593,524,031	\$1,796,527,367	15.23%
Total Taxable Property	=	\$43,906,678,023	\$47,554,601,089	\$3,647,923,066	8.31%
		, , , , , , , , , , , , , , , , , , ,	, , , , , , , , , , , , , , , , , , ,	, , , , , , , , , , , , , , , , , , , ,	
Total New Taxable Value		\$505,008,775	\$620,391,484	\$115,382,709	22.85 <mark>%</mark>

Tax Assessor Collector certified a 98.79% Collection Rate



EPA TX

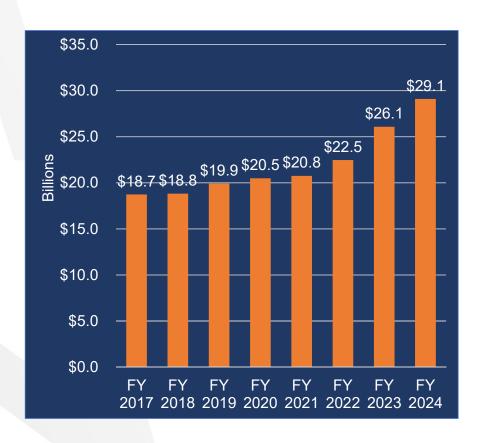
Provided by the El Paso Central Appraisal District

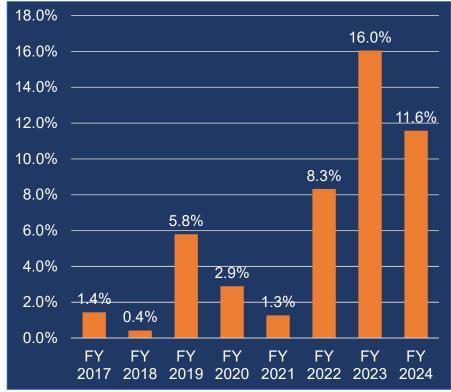




Residential – Single Family









Residential – Multifamily









CommercialReal and Personal Property



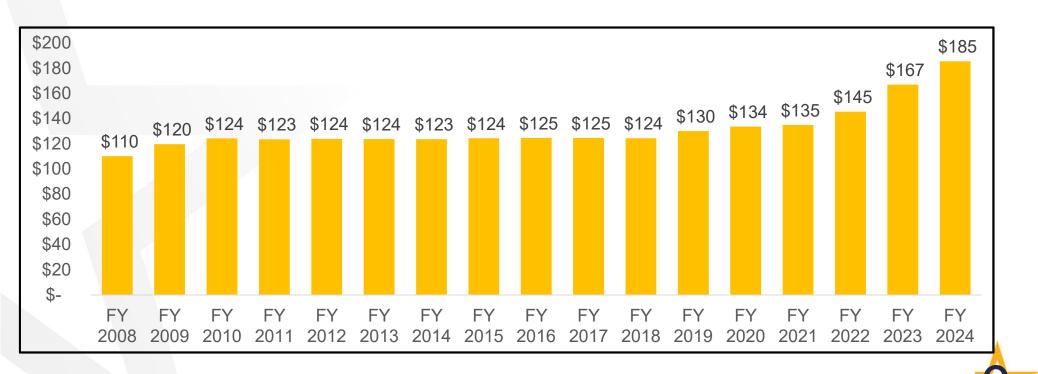






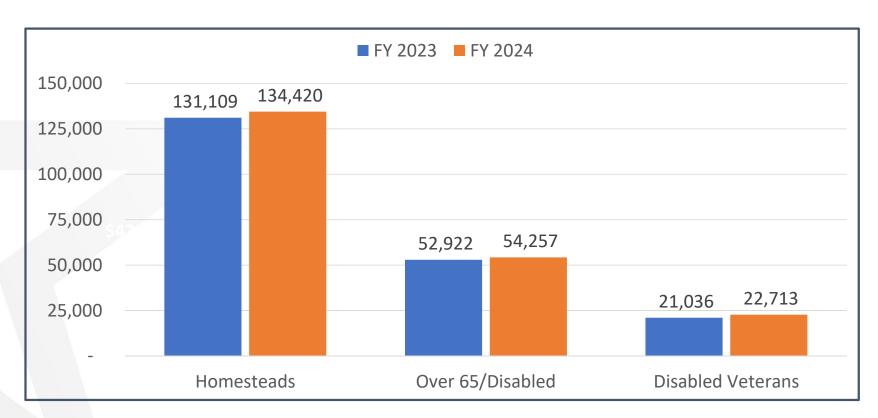


Average Taxable ValueSingle Family Home (in thousands)



Property Tax Relief # of Exemptions

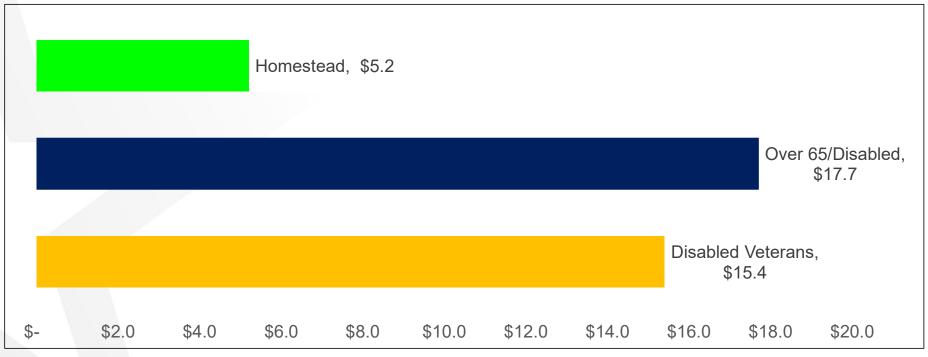






Property Tax Relief \$38.3 million (Exemptions)









TIRZ Taxable Value Based on 2023 Certified Values

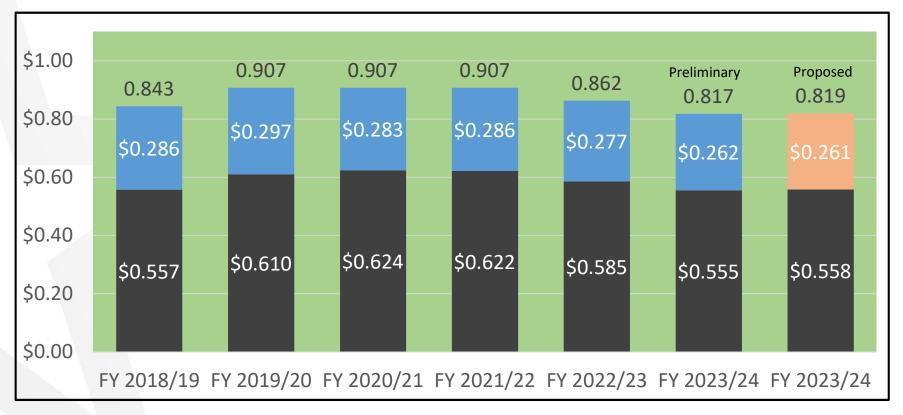
Taxable Value of all TIRZs & TRZ	\$ 1,387,383,497
Taxable Value of the City of El Paso	\$ 47,554,601,089
% of Taxable Value in TIRZs & TRZ	2.92%
TIRZ Limit (by Statue) - Percentage of Taxable Value	25%
TIRZ Limit - Dollar Amount based on 2023 Taxable Value	\$ 11,888,650,272







FY 2023/24 No-New-Revenue Rate (cents per \$100 valuation)



^{*} FY 2023/24 Proposed Tax Rate is based on Certified Valuations provided by the Central Appraisal District





Property Tax Rate Comparison -

FY 2023/24 No-New-Revenue Rate (cents per \$100 valuation)

	FY 2023 Adopted Tax Rate	FY 2024 Proposed Tax Rate	Variance
Operating/Maintenance	0.585269	0.557785	(0.027484)
Debt Service	0.277129	0.261021	(0.016108)
Total	0.862398	0.818806	(0.043592)

t





Introduction of the Ordinance setting the tax rate at the rate of

0.818806

of one percent of the assessed value on all property, real, personal, and mixed

Proposed Rate	\$0.818806
No-New Revenue Rate	\$0.818806
Voter-Approval Rate	\$0.838390
Voter-Approval Rate	\$0.847805

With Unused Increment



MISSION



Deliver exceptional services to support a high quality of life and place for our community

VISION



Develop a vibrant regional economy, safe and beautiful neighborhoods and exceptional recreational, cultural and educational opportunities powered by a high performing government



Integrity, Respect, Excellence, Accountability, People

MISIÓN



Brindar servicios excepcionales para respaldar una vida y un lugar de alta calidad para nuestra comunidad

VISIÓN



Desarrollar una economía regional vibrante, vecindarios seguros y hermosos y oportunidades recreativas, culturales y educativas excepcionales impulsadas por un gobierno de alto desempeño



Integridad, Respeto, Excelencia, Responsabilidad, Personas