Update on Migrant Crisis

Overview of CBP Data







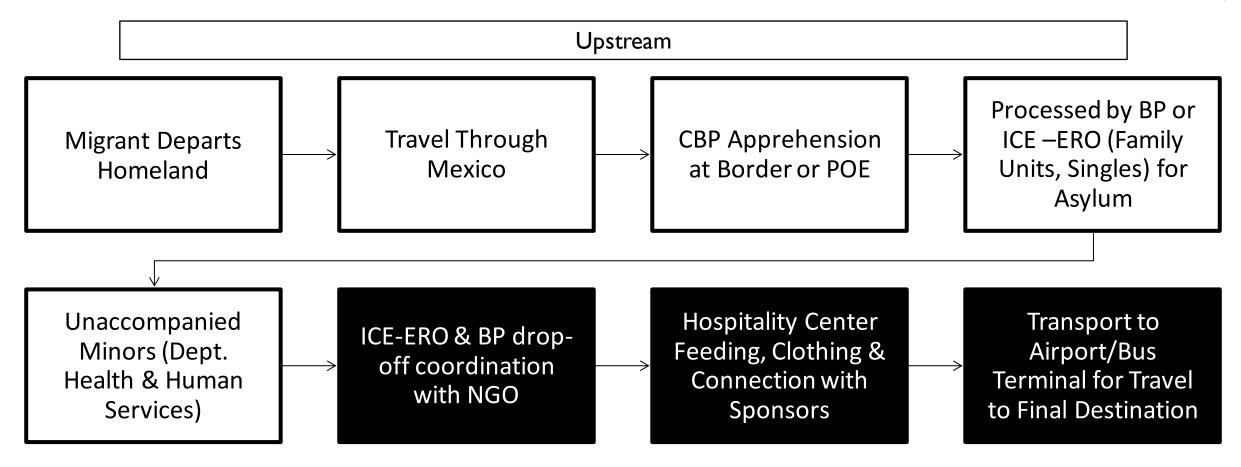
- October 2018 First "unscheduled release" of migrants
- December 2018 Second unscheduled release
- March Capacity Surpassed
 - POE closures planning
 - Border Patrol releases; NM impacts
- April 14, 2019: Mega Shelter comes online
- July 4, 2019: Migrant surge dissipates due to MPP implementation





Release Process





Downstream



2019 Release Stats



| Month | Daily | Weekly | Month |
|----------|-----------|-------------|--------|
| January | 300 | 2,100 | 7,800 |
| February | 450 | 3,100 | 12,500 |
| March | 525 | 3,600 | 15,700 |
| April | 800-1,062 | 4,000-5,400 | 18,804 |
| May | 900-1000 | 5,100-6,583 | 21,903 |
| June | 100-600 | 500-4700 | 12,885 |

2019 – 150,000+

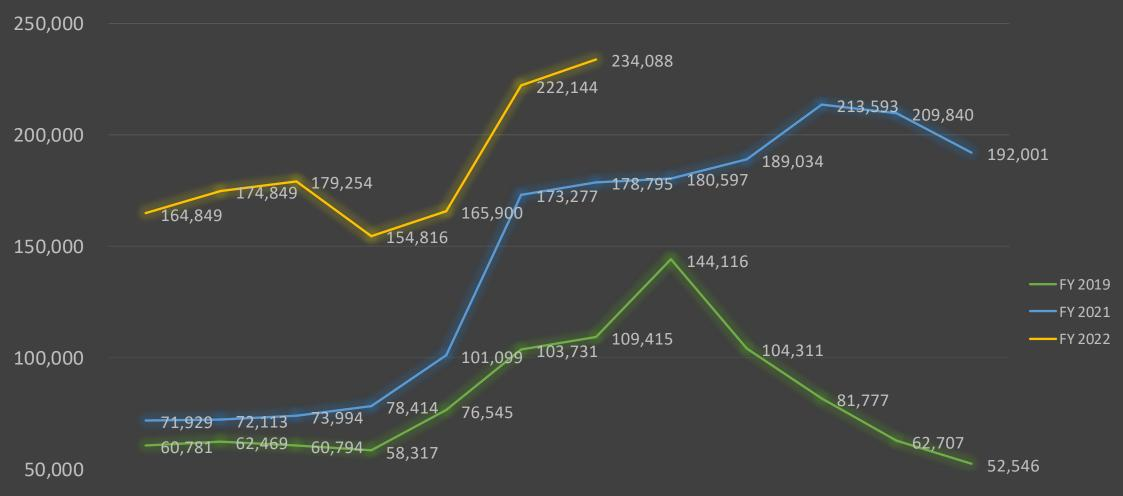
Over 30+ hospitality sites and hotels across: El Paso, Las Cruces, ABQ, and charters to Denver and Dallas

Single Largest Apprehension in CBP History – 1,936



FY Southwest Land Border Encounters by Month





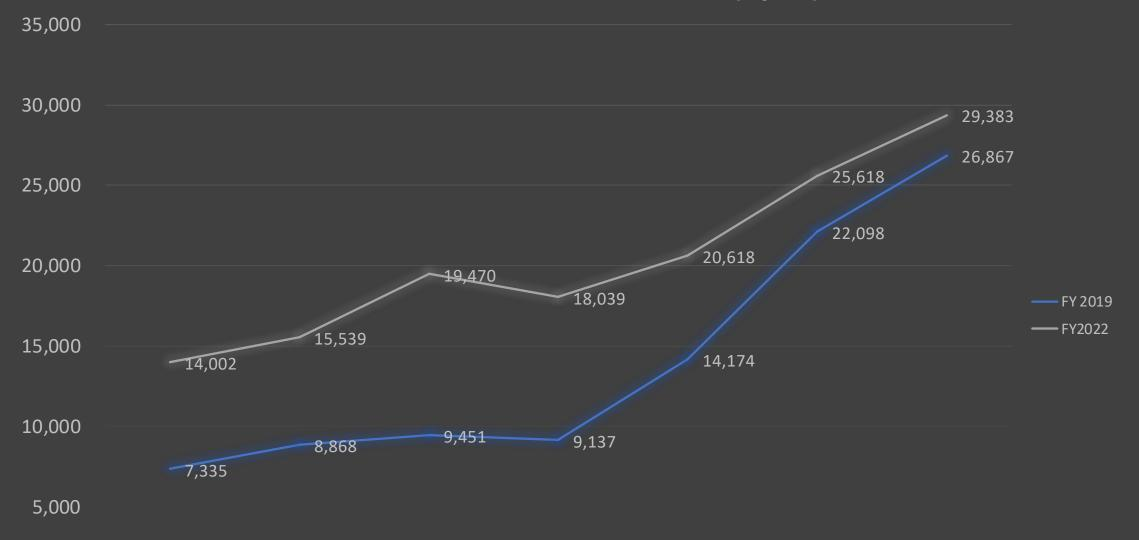
Source: https://www.cbp.gov/newsroom/stats/southwest-land-border-encounters



May

El Paso Sector Total Encounters (by FY)





Source: https://www.cbp.gov/newsroom/stats/southwest-land-border-encounters-by-component

Oct

Nov

Dec

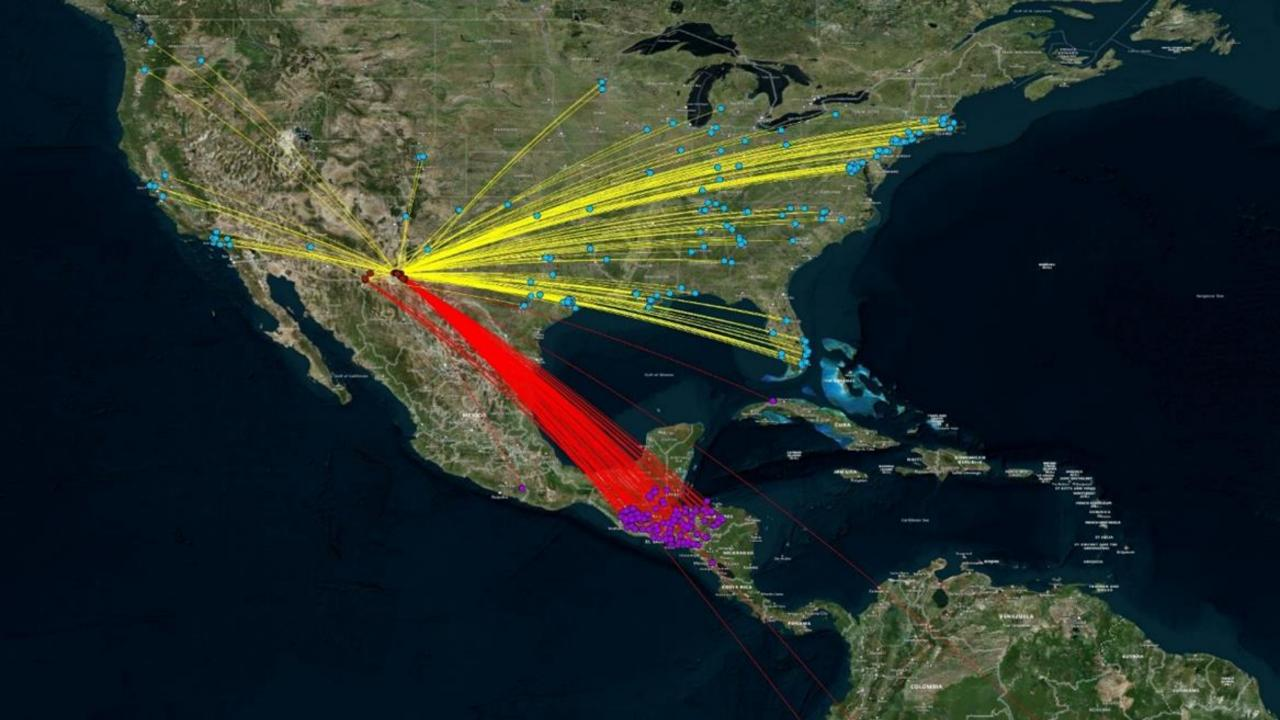
an

Feb

Mar

Apr

TX CITY OF EL PASC



Key Areas / Critical Links

9

- Coordination
- Public Health
- Volunteers
- Mass Care Support
- Transportation
- Logistical Support
- Healthcare System
- Public Information
- Security and Intelligence

















Mission

Deliver exceptional services to support a high quality of life and place for our community

Vision

Develop a vibrant regional economy, safe and beautiful neighborhoods and exceptional recreational, cultural and educational opportunities powered by a high performing government

☆ Values

Integrity, Respect, Excellence, Accountability, People