

COMPLETED PROJECTS

December 14, 2021



4: Enhance El Paso's Quality of Life Through Recreational, Cultural, and Educational Environments

7: Enhance and Sustain El Paso's Infrastructure Network




Process Improvements

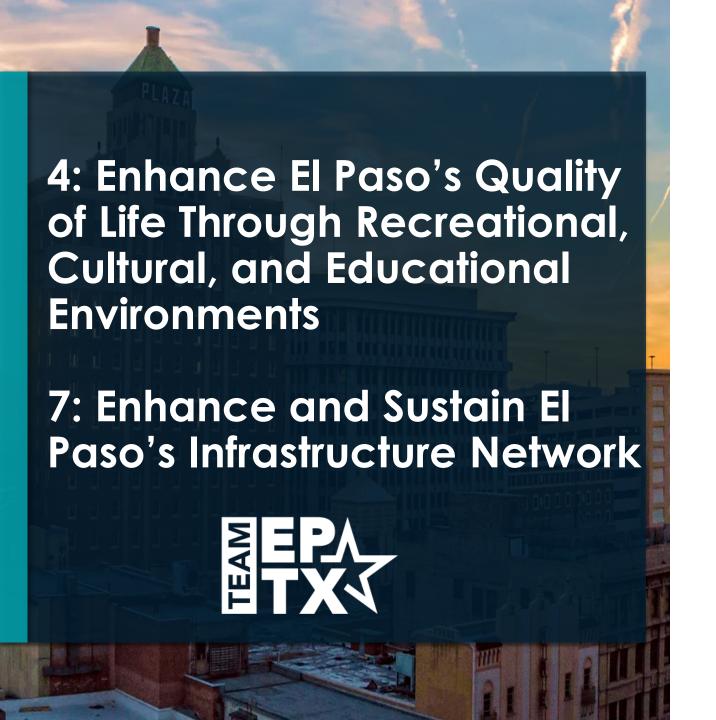
Accomplishments

Results

Community Impacts

Active Project Status





The Power of Our Strategic Plan

25 BY 2025

PROCESS IMPROVEMENTS



GONTINUING **EVOLUTION**

FOCUS ON QUALITY
OF PLACE TO IMPROVE
OUR QUALITY OF LIFE





Park and Recreation Improvements 54 +
Facility
Improvements





23 +
Airport Improvements



155 +
Transportation
Improvements



22 +
Public Safety
Improvements

8

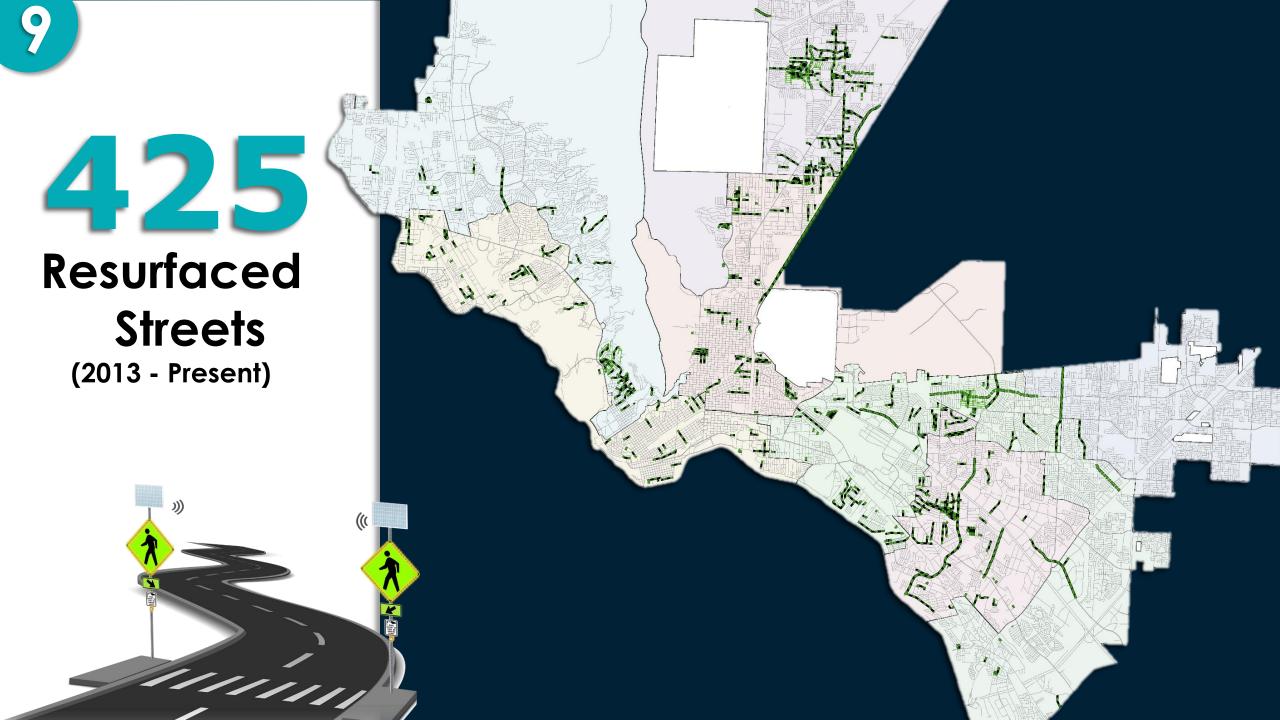
5 Reconstructed Streets (YTD)

Status	3/2016	12/2017	2/2019	6/2019	10/2019	2/2020	7/2020	8/2020	1/2020	4/2021	12/2021
Completed	2	10	18	21	21	27	35	35	42	47	56
Construction	6	7	25	27	34	36	24	24	17	16+1 NTMP	8 + 1 NTMP
Design	10	27	22	17	10	2	0	0	0	2	1
Programmed	47	21	0	0	0	0	0	0	0	0	0
Deferred	0	0	0	0	0	0	6+1 NTMP	6+1 NTMP	6+1 NTMP	0	0
TOTAL	65	65	65	65	65	65	65	65	65	65	65













Results Driven



\$1.3 BILLION

2014 - Present

\$434 M

Certificates Of Obligation (CO's)

\$252 M

General Obligation (GO's)

\$232 M

Federal Grants

\$329 M

Pay As You Go (PayGo)

\$44 M

Outside Sources



\$ 1 million
of construction
projects involves
roughly \$500,000 in
labor costs

Expenditures \$1.3 Billion

(2014 - PRESENT)

500,000 X 1,300 645,000,000

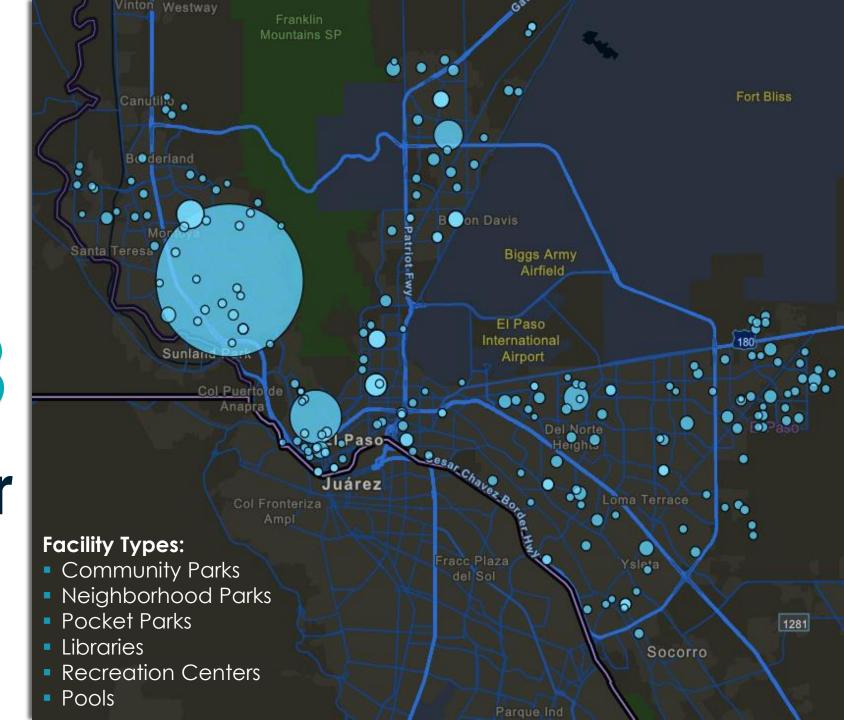




Approximately

788,333 Visitors Per Year

2018 - Present Average



16

Active Project Summary

Month	August 2021				
Pre-Design	7				
Design	67				
Bidding	69				
Construction	60				
Total Projects	203				
Total Budget	\$703,780,481				



THANK YOU



